acquabella KEEP FEELING



acquabella.com



lconography

Akron material	SOLID ® SURFACE	Solid Surface material
Maximum and minimum thickness		Trap included (Base / Arq / Unic / Areia / Natur / Smart / Focus)
Trap included (Kos / Alma)		Base/Arq Akron grid included (3 models available)
Halo Akron cover included		Alma Akron grid included
Flow Akron cover included	\bigcirc	Areia Akron cover included
Focus Akron grid included	\bigcirc	Chrome overflow included
Metal ring included (Focus)		Easyaccess
Dolotek material	CLASS C	UNE-EN 16165:2022 Annex A * Beton / Slate / Slate Evo / Arabba / Wave / Zero
Bespoke cut		Trap included (Halo / Tempo / Flow)
Base/Arq Stainless grid included		Unic Akron grid included (3 models available)
Kos Akron cover included		Smart Akron grid included
Tempo Akron cover included		Natur Akron grid included
Integrated overflow		Trap included (Opal Quiz / Lech / Voss / Chrea / Levi / Vars / Round/ Volda)
Adjustable legs included	(all) a	Lightweight material
Optional		Included
	(\land)	

Glossy finish

Matt finish

Content


Company	4-11
Materials	12-17
Textures	18-19
Colours	20-23
Shower trays	24-159
Bathtubs	160-187
Wallpanels	188-205
Worktops	206-247
Basins	248-269
Totems	270-277
Furniture and accessories	278-299
Technical information	300-320

WE BRIN EXPRESS

OUR REASON FOR BEING

GYOUR





SOPHISTICATED

Sophistication is reflected in every design, where modern luxury and elegance come together to form exquisite details and flawless finishes. Our designs are not just beautiful; they empower professionals to create unique and personalised environments elevating each project to a higher level of distinction.

SENSORIAL

We design products that transform the bathroom into a space of sensory pleasure. Our designs evoke well-being and enjoyment, combining aesthetics and functionality to offer unique and enjoyable experiences. Every detail is carefully crafted to activate the senses, providing an oasis of comfort and delight in daily life.

CREATORS OF EMOTIONS

Everything we do does not go unnoticed. We play with shapes, colors, materials, and all possible combinations to evoke emotions and trigger memories, earning a place in the minds of others. We capture, transmit, and express feelings and ideas through our designs.



COMMITTED TO SUSTAINABLE DEVELOPMENT

Our dedication and effort to improve translates into visible results that make a difference. This philosophy has been recognized with certifications from leading institutions, such as ISO 9001, 14001, and 45001, and the Ecovadis Bronze Medal in 2025.

> 9001:2015 Quality Management System

14001:2015 Environmental Management System



45001:2018 Occupational health and safety management systems

Bronze Medal

Shower trays - Minimum 74% preconsumer recycled content

Worktops - Minimum 57% preconsumer recycled content RECYCLED CONTENT

ecovadis

Sustainability Ratin

MINIMUM 74% RECYCLED CONTENT PRE-CONSUMER



MINIMUM 57% RECYCLED CONTENT PRE-CONSUMER






Scan the code if you want to know our ESG actions


What have we achieved so far?

At Acquabella we are fully aware of our responsibility towards the environment and society. Our company recognises the Sustainable Development Goals (SDGs) adopted by the United Nations as our own. That is why we are committed to measuring our environmental impact and implementing actions that contribute to sustainable growth.



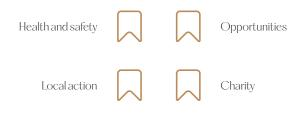
Environmental Sustainability

Caring for the environment and becoming a sustainable company is our next goal. We are committed to measuring and reducing our carbon footprint.




Social Sustainability

We have a strong and firm commitment to creating and maintaining high-quality. We focus on long-term relationships with our team, the local community and their well-being as the top priority.

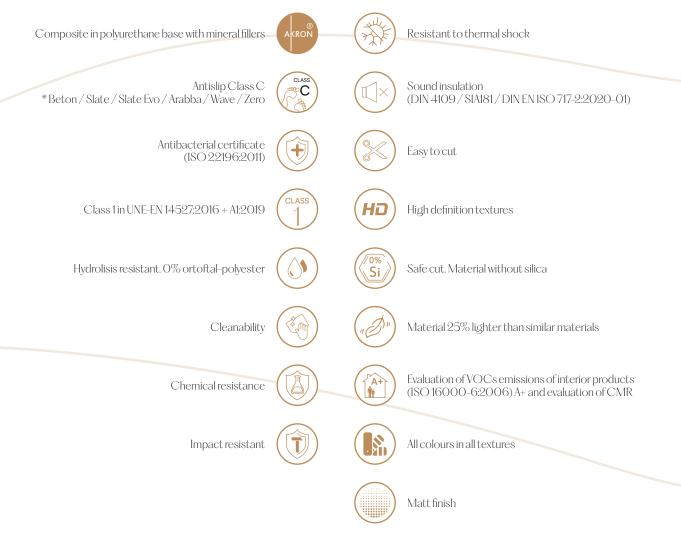


Economic Sustainability

We maintain active management aimed at minimizing all types of risks that may affect the development and future of the company, ensuring the company's continuity.







Materials

AKRON is a next-gen material composed of polyurethane and high-quality mineral of varying sizes compacted to achieve a solid, strong result. The surface is treated with an acrylic polyurethane coating that fully bonds with the underlying material. Akron's advanced formulation allows us to create products with high-definition textures, in bold shapes and a wide variety of colours for products with extraordinary design and high technical performance. Akron was also developed in an efficient and environmentally friendly way. A before and after in the world of bathrooms.

AKRON PLUS is the innovative evolution of the Akron material that, thanks to cutting-edge technology, combines extreme lightness and high performance in a single piece.

AKRON

 (\mathbf{R})






Materials

Thanks to modern technology, rock formed millions of years ago can be used to make durable, elegant and contemporary products. Dolotek's performance is better than traditional materials, which is why it is often called a 21st century ceramic. Formed from a resin and dolomite stone to give a pure white, soft feeling material.

Dolotek's properties mean that it can be used in functional products of high technical quality which can be moulded into complex shapes to improve our daily lives. The technology used to make Dolotek was developed in an efficient and environmentally friendly way and is unique in the bathroom industry.

Dolotek



Materials

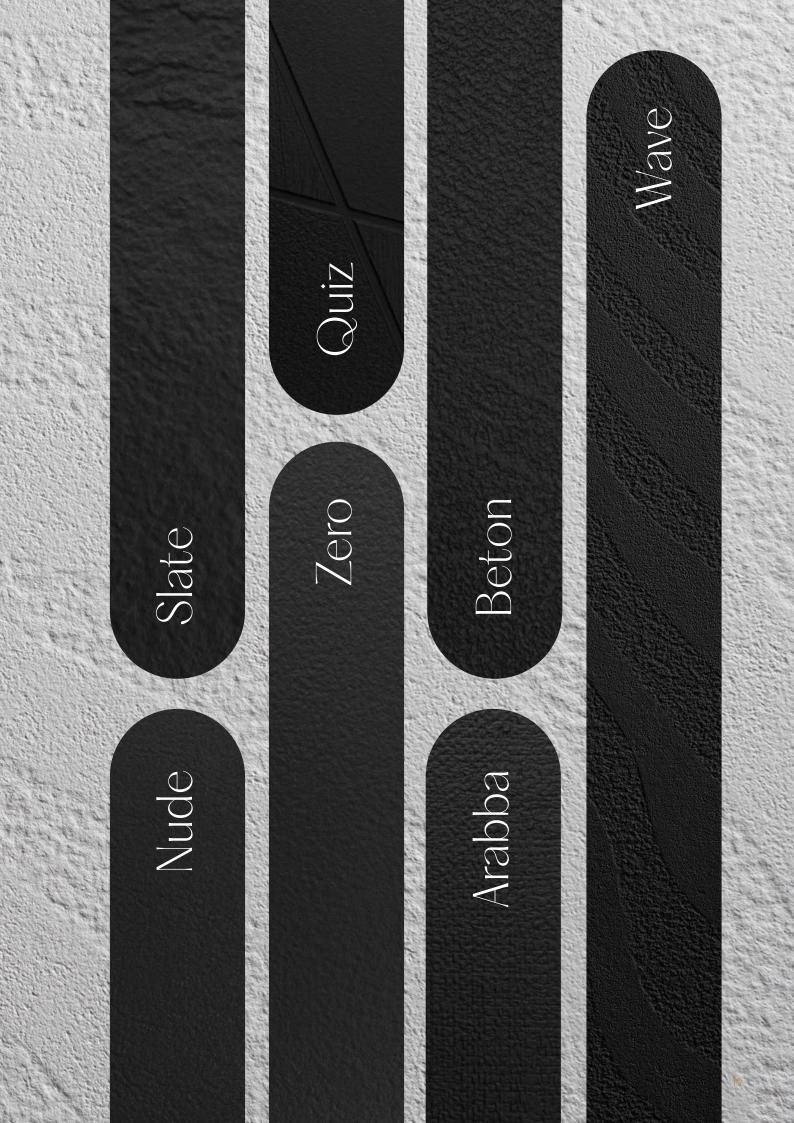
Acquabella's Solid Surface is a material that is made up of polyester resin and alumina trihydrate (ATH), creating a seamless and non-porous product that can be molded into various shapes and designs. The end result is a durable material that is easy to maintain and repair. Through our dedication to research and development, we strive to enhance our products to the highest standard.

> SOLID[®] SURFACE

Solid Surface

Our collections are designed to create highly defined, sophisticated and elegant textures. With astonishing realism, we have captured textures from nature. Acquabella's textures are also pleasant to the touch and are able to transport us to a universe of sensations for the five senses.

Textures









NOTE: NCS examples

Colours

Colour is how we express emotion. Colour allows us to give free rein to our creativity and design inspiring bathroom spaces. We have four colour ranges: Standard, made up of versatile timeless shades; Naturally Made, inspired by the power of nature; Season, new this year, a careful selection of on-trend colours; and finally, the RAL/NCS chart with more than 2,000 colours. With Acquabella, your imagination is the limit.


SEASON Colours

Standard bearers of design and fashion, we have made a special selection of colours to fill your bathroom with colour and freshness. Vibrant tones that, far from being overpowering, convey a sense of calm and sophistication. Season is a range of elegant shades, each in light and dark versions, ideal to create contrast and unique colour schemes. It's time to broaden your horizons with Acquabella's Season colours.

Cobalto

Niebla





Shower trays

Index	26-27
Base Slate	28-39
Base Beton	40-47
Base Zero	48-55
Base Nude	56-61
Arq Zero	62-69
Unic Slate	70-77
Halo Slate	78-87
Halo Zero	88-95
Kos Slate	96-103
Alma Slate	104-111
Smart Quiz	112-119
Flow Zero	120-127
Tempo Arabba	128-135
Areia Slate Evo	136-143
Natur Wave	144-151
Focus Beton	152-159

Shower trays








An indispensable bathroom essential, Base is dressed in our elegant Slate texture to fill your space with functionality. The Base Slate shower tray fits perfectly in any bathroom, thanks to its wide variety of formats and optional special dimensions.








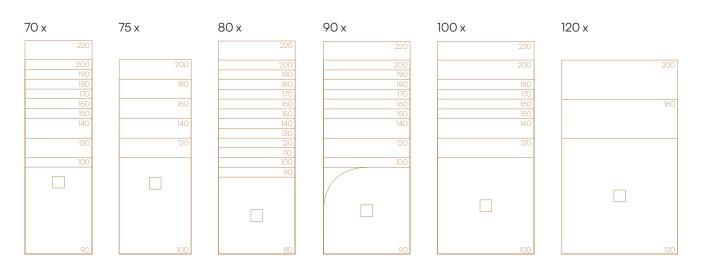
Available colours



Available grids



Standard sizes (cm)











Base Slate



Base Slate blanco 150x90 cm





Base Slate acier 200x100 cm

Base Slate





Base Geo Slate NCS S 7020-R80B 200x100 cm

COMPLEMENTS

Grid

		Texture	Sizes (cm)	Standard	Nat. Made	Season	Ral/NCS
COCC OCCOC OCCOC OCCOC OCCOC OCCOC OCCOC OCCOC OCCOC OCCOC	Mia stainless steel grid	-	12 x 12	V			
0000 00000 00000 00000 00000 required	Mia Akron grid	Slate	12 x 12				
	Geo Akron grid	Slate	12 x 12	\checkmark			
23 < 53 <53 < 53 <54 < 55 <55 < 55 <	Lux Akron grid	Slate	12 x 12	\checkmark			

NOTE: Only one model of grid per shower tray is included, to choose between: Mia, Geo or Lux.

Traps (mm)



NOTE: Only one model of trap per shower tray is included.

Frame

	Texture	Sizes (cm)
Frame	Slate	4,1×5

Drying area

	Texture	Sizes (cm)	
Drying a	rea Slate	100 x 100 x 2,3	

Skirt



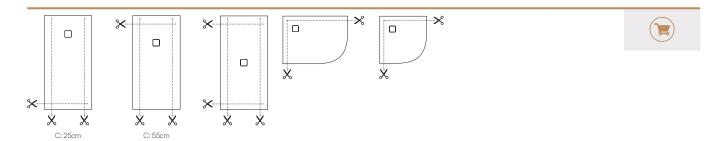


Installation materials

SAFEBAND	Basic waterproofing set	Kerdi-TS Schlüter Systems	
The Part of the	Adhesive glue	Ultrabond MS Rapid	
No Marcine	Joint sealant	Mapesil AC	

TECHNICAL INFORMATION

Bespoke cut



Ο

В

Sizes

А

B	A (cm)		B (cm)	C (cm)
c	90		70/80	25
	100		70/75/80/90	25
	110		80	25
	120		70/75/80/90/100	25
	130		80	25
	140		70/75/80/90/100	55
	150		70/80/90/100	55
	160		70/75/80/90/100/120	55
	170		70/80/90/100	55
	180		70/75/80/90/100	55
	180	·	80/90/100	90
	190		70/80/90	55
	200		70/75/80/90/100/120	55
	200	·	80/90/100	100
	220	·	70/80/90/100	110

80 80 40 90 90 45	A (cm)	B (cm)	C (cm)
90 90 45	80	80	40
	90	90	45
100 100 50	100	100	50
120 120 60	120	120	60

A (cm)	B (cm)	C (cm)
90 [90	26
90 Dx	120	27
90 Sx (120	27


Tests

Texture	Test	Result
	UNE EN 16165:2022 Annex A	CLASS C
SLATE	French normative XP P 05-010	PN 24





A made-to-measure Base Beton shower tray can add a touch of freshness to any bathroom thanks to its cement-like finish. Its simplicity makes it perfect to combine with other finishes, while its playful texture will make it the focal point of any bathroom.











Available grids



Standard sizes (cm)



80 x	
	200
	180
	160
	140
	120
	100
	100

90 x	
	200
	180
	160
	140
	120
	100

100 x	
	200
	180
	160
	140
	120
	100





Base Beton



Base Mia Beton terracota 200x100 cm





COMPLEMENTS

Grid

		Texture	Sizes (cm)	Standard	Nat. Made	Season	Ral/NCS
0000 00000 00000 00000 0000 0000 requibilita	Mia stainless steel grid	-	12 x 12				
	Mia Akron grid	Beton	12 x 12				
	Geo Akron grid	Beton	12 x 12	\checkmark			
623 < 623 < 623 < 623 < 623 < 623 < 623 < 623 < 623 < 623 < 623 < 623 < 623 < 623 < 623 < 623 < 623 < 623 < 623 < 623 < 623 < 623 < 623 < 623 < 623 < 623 < 623 < 623 < 623 < 623 < 623 < 623 < 623 < 623 < 623 < 623 < 623 < 623 < 623 < 623 < 623 < 623 < 623 < 623 < 623 < 623 < 623 < 623 < 623 < 623 < 623 < 623 < 623 < 623 < 623 < 623 < 623 < 623 < 623 < 623 < 623 < 623 < 623 < 623 < 623 < 623 < 623 < 623 < 623 < 623 < 623 < 623 < 623 < 623 < 623 < 623 < 623 < 623 < 623 < 623 < 623 < 623 < 623 < 623 < 623 < 623 < 623 < 623 < 623 < 623 < 623 < 623 < 623 < 623 < 623 < 623 < 623 < 623 < 623 < 623 < 623 < 623 < 623 < 623 < 623 < 623 < 623 < 623 < 623 < 623 < 623 < 623 < 623 < 623 < 623 < 623 < 623 < 623 < 623 < 623 < 623 < 623 < 623 < 623 < 623 < 6	Lux Akron grid	Beton	12 x 12	\checkmark			

NOTE: Only one model of grid per shower tray is included, to choose between: Mia, Geo or Lux.

Traps (mm)



NOTE: Only one model of trap per shower tray is included.

Frame

	Texture	Sizes (cm)
Frame	Beton	4,1 x 5

Skirt

	Texture	Sizes (cm)	
Skirt	Beton	60 - 220 x 9 x 1,6	



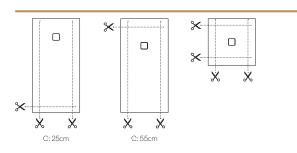
Installation materials

SAFEBAND	Basic waterproofing set	Kerdi-TS Schlüter Systems	
The Part of the	Adhesive glue	Ultrabond MS Rapid	
No and the second	Joint sealant	Mapesil AC	

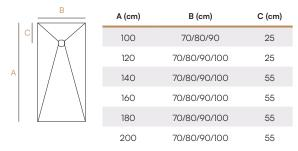
A

TECHNICAL INFORMATION

Bespoke cut



Sizes



B	A (cm)	B (cn
с	90	90
	100	100

B (cm)	C (cm)
90	45
100	50

Tests

Texture	Test	Result
BETON	UNE EN 16165:2022 Annex A	CLASS C
	French normative XP P 05-010	PN 24





A virtually smooth micro-texture forms the Base Zero made-to-measure shower tray, making it a basic component of any modern design. Its minimalist aesthetic gives a versatile and timeless feel, essential for homes and hotels. Base Zero will give any bathroom with an unmatched sense of space.











Available grids



Standard sizes (cm)



200
180
160
140
120
100

90 x	
	200
	180
	160
	140
	120
	100

100 x	
	200
	180
	160
	140
	120







Base Zero



Base Lux Zero crema 200x100 cm



COMPLEMENTS

Grid

		Texture	Sizes (cm)	Standard	Nat. Made	Season	Ral/NCS
0000 00000 00000 00000 00000 0000 0000 eequabella	Mia stainless steel grid	-	12 x 12	V			
0000 00000 00000 00000 00000 0000 sequabila	Mia Akron grid	Zero	12 x 12	\checkmark			
	Geo Akron grid	Zero	12 x 12	\checkmark			
23 < 53 >	Lux Akron grid	Zero	12 x 12	\checkmark			

NOTE: Only one model of grid per shower tray is included, to choose between: Mia, Geo or Lux.

Traps (mm)



NOTE: Only one model of trap per shower tray is included.

Frame

	Texture	Sizes (cm)
Frame	Zero	4,1×5

Skirt

	Texture	Sizes (cm)	
Skirt	Zero	60 - 220 x 9 x 1,6	



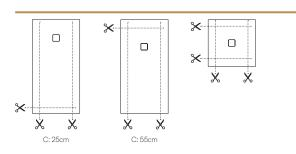
Installation materials

SAFEBAND	Basic waterproofing set	Kerdi-TS Schlüter Systems	
The Part of the	Adhesive glue	Ultrabond MS Rapid	
No and the second	Joint sealant	Mapesil AC	


A

TECHNICAL INFORMATION

Bespoke cut



Sizes



B	A (cm)	B (cr
с	90	90
	100	100

m)	B (cm)	C (cm)
)	90	45
C	100	50


Tests

Texture	Test	Result
7500	UNE EN 16165:2022 Annex A	CLASS C
ZERO	French normative XP P 05-010	PN 24





Originality is the hallmark of the Base Nude made-to-measure shower tray. The unique high-definition Nude texture perfectly reproduces the look of skin, bringing warmth to the space. A shower tray that, thanks to its characteristic simplicity, puts the finish centre stage to create an innovative, elegant shower tray.












Available grids



Standard sizes (cm)





100 x

	200
	170
	150
	120
	100

Base Nude



Base Geo Nude crema 170x90 cm





COMPLEMENTS

Grid

		Texture	Sizes (cm)	Standard	Nat. Made	Season	Ral/NCS
0000 00000 00000 00000 0000 0000 requibilita	Mia stainless steel grid	-	12 x 12				
	Mia Akron grid	Nude	12 x 12				
	Geo Akron grid	Nude	12 x 12	\checkmark			
\$30 \$23 \$23 \$23 \$23 \$23 \$23 \$23 \$23 \$23 \$23	Lux Akron grid	Nude	12 x 12	\checkmark			

NOTE: Only one model of grid per shower tray is included, to choose between: Mia, Geo or Lux.

Traps (mm)



NOTE: Only one model of trap per shower tray is included.

Frame

	Texture	Sizes (cm)
Frame	Nude	4,1x5

Skirt

	Texture	Sizes (cm)	
Skirt	Nude	60 - 220 x 9 x 1,6	

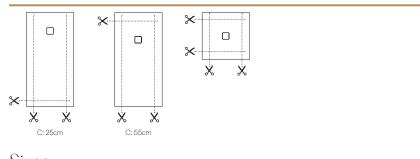


Installation materials

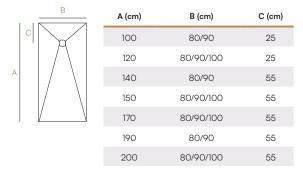
SAFEBAND	Basic waterproofing set	Kerdi-TS Schlüter Systems	
The Part of the Pa	Adhesive glue	Ultrabond MS Rapid	
No Marcine	Joint sealant	Mapesil AC	

TECHNICAL INFORMATION

Bespoke cut



Sizes



<u>B</u>	A (cm)	B (cm)	C (cm)
c	100	100	50

Tests

Texture	Test	Result
	UNE EN 16165:2022 Annex A	CLASS B
NUDE	French normative XP P 05-010	PN 18



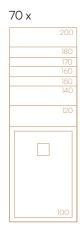


The Arq Zero made-to-measure shower tray has a frame, just like a work of art. It fits with the fashions of today while boasting a timeless design, thanks to Acquabella's Zero smooth microtexture. An unbeatable choice when it comes to replacing your bathroom shower tray.





Standard sizes (cm)



8	80 x	
Γ		 200
F		180
Γ		160
		140
		120
	[
		100

90 x	
	200
	180
	160
	140
	120
	100





Available grids







Arq Zero



Arq Zero blanco 200x100 cm





COMPLEMENTS

Grid

		Texture	Sizes (cm)	Standard	Nat. Made	Season	Ral/NCS
0000 00000 00000 00000 00000 0000 eequabila	Mia stainless steel grid	-	12 x 12	V			
0000 00000 00000 00000 00000 0000 sequabila	Mia Akron grid	Zero	12 x 12	\checkmark			
	Geo Akron grid	Zero	12 x 12	\checkmark			
23 < 53 >	Lux Akron grid	Zero	12 x 12	\checkmark			

NOTE: Only one model of grid per shower tray is included, to choose between: Mia, Geo or Lux.

Traps (mm)



Skirt

	Texture	Sizes (cm)	
Skirt	Zero	60 - 220 x 9 x 1,6	


Installation materials

SAFEBAND	Basic waterproofing set	Kerdi-TS Schlüter Systems	
VIII RIDON	Adhesive glue	Ultrabond MS Rapid	
Transceller	Joint sealant	Mapesil AC	



Sizes

B	A (cm)	B (cm)	C (cm)
	100	70/80/90	25
	120	70/80/90/100	25
A	140	70/80/90/100	25
	150	70/80	25
	160	70/80/90/100	25
	170	70/80	25
	180	70/80/90/100	25
	200	70/80/90/100	25



Tests

Texture	Test	Result
7500	UNE EN 16165:2022 Annex A	CLASS C
ZERO	French normative XP P 05-010	PN 24



F





Inspired by the Neo Art Deco movement, Acquabella presents the Unic shower tray. Our original Unic slate typifies this avant-garde decorative style with its geometric shapes and luxurious materials. The Unic shower tray features an elegant, gently sloping arch which frames a modern grid, all in an elegant Slate texture.









Available colours

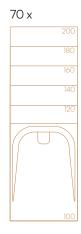


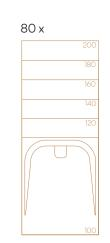
Available grids

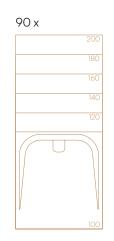




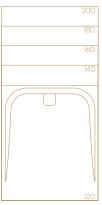
Standard sizes (cm)















Unic Slate



Unic Deco Slate blanco 200x100 cm



COMPLEMENTS

Grid

	Texture	Sizes (cm)	Standard	Nat. Made	Season	Ral/NCS
Deco Akron grid	Slate	12,1 x 12				V
Dune Akron grid	Slate	12,1 x 12	\checkmark			
Drop Akron grid	Slate	12,1 x 12	V			V

NOTE: Only one model of grid per shower tray is included, to choose between: Deco, Dune or Drop.

Traps (mm)



NOTE: Only one model of trap per shower tray is included.

Drying area

	Texture	Sizes (cm)
Drying area	Slate	100 x 100 x 2,3

Skirt

	Texture	Sizes (cm)	 	
Skirt	Slate	60 - 220 x 9 x 1,6		

Installation materials



Bespoke cut



Sizes

	A (cm)	B (cm)	C (cm)	D (cm)
	100	70/80/90	15,1	20
	120	70/80/90/100	15,1	20
A	140	70/80/90/100	15,1	20
	160	70/80/90/100	15,1	20
D	180	70/80/90/100	15,1	20
	200	70/80/90/100	15,1	20

Tests

Texture	Test	Result
	UNE EN 16165:2022 Annex A	CLASS C
SLATE	French normative XP P 05-010	PN 24

Product data Installation manual





We are enveloped by minimalism with Halo Slate, a shower tray with a framed design. It has a smooth, gently falling frame, which creates a subtle contrast with the definition of the slate. The Halo Slate shower tray is crowned with a rectangular grid integrated into the frame for rapid drainage.

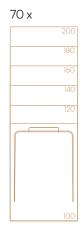


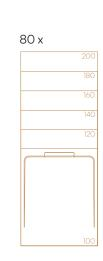


Available colours



Standard sizes (cm)






90 x	
	200
	180
	160
	140
	120
'	100

100 x	
	200
	180
	160
	140
	120










Halo Slate



Halo Slate negro 200x100 cm





COMPLEMENTS

Cover

Cover		_					
		Texture	Sizes (cm)	Standard	Nat. Made	Season	Ral/NCS
	Akron cover	Slate	31,2 x 3,5				
Trap (mm)							
300x19	Line standard trap						
Dryingarea							
		Texture	Sizes (cm)				
	Drying area	Slate	100 x 100 x 2,3				
Skirt							
		Texture	Sizes (cm)				
	Skirt	Slate	60 - 220 x 9 x 1,6				
Installation materials							

SAFEBAND	Basic waterproofing set	Kerdi-TS Schlüter Systems	
JUTPAGO DO	Adhesive glue	Ultrabond MS Rapid	
No. 10 Aligorith	Joint sealant	Mapesil AC	



Bespoke cut



Sizes

B	A (cm)	B (cm)	C (cm)	D (cm)	E (cm)
	100	70/80	4,4	20	4
	100	90	4,4	20	5
A	120	70/80	4,4	20	4
	120	90/100	4,4	20	5
D	140	70/80	4,4	20	4
E	140	90/100	4,4	20	5
	160	70/80	4,4	20	4
	160	90/100	4,4	20	5
	180	70/80	4,4	20	4
	180	90/100	4,4	20	5
	200	70/80	4,4	20	4
	200	90/100	4,4	20	5


Tests

Texture	Test	Result
	UNE EN 16165:2022 Annex A	CLASS C
SLATE	French normative XP P 05-010	PN 24





The Halo Zero shower tray from Acquabella revolutionizes your bathroom with its minimalist and elegant design. With an anti-slip and antibacterial surface, this ultra-flat tray offers maximum safety and elegance. Customizable in size and color, the Halo Zero integrates perfectly into any space, elevating your daily shower experience.

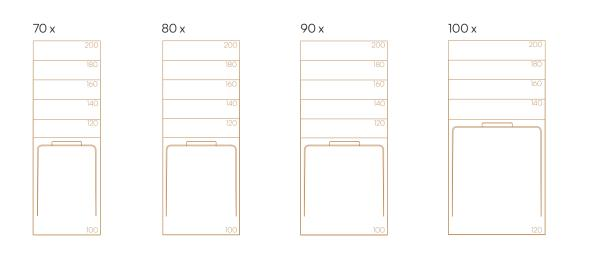




Available colours



Standard sizes (cm)







Halo Zero







Halo Zero savanna 200x100 cm

Shower trays

COMPLEMENTS

Cover

		Texture	Sizes (cm)	Standard	Nat. Made	Season	Ral/NCS
	Akron cover	Zero	31,2 x 3,5				
Trap (mm)							
300x19 8 0 318	Line standard trap						V
Sbirt							

Skirt

 	Texture	Sizes (cm)	
Skirt	Zero	60 - 220 x 9 x 1,6	

Installation materials

SAFEBAND	Basic waterproofing set	Kerdi-TS Schlüter Systems	
TUPPIO D	Adhesive glue	Ultrabond MS Rapid	
N MARCEN	Joint sealant	Mapesil AC	



Bespoke cut



Sizes

B	A (cm)	B (cm)	C (cm)	D (cm)	E (cm)
	100	70/80	4,4	20	4
	100	90	4,4	20	5
A	120	70/80	4,4	20	4
	120	90/100	4,4	20	5
D	140	70/80	4,4	20	4
E	140	90/100	4,4	20	5
	160	70/80	4,4	20	4
	160	90/100	4,4	20	5
	180	70/80	4,4	20	4
	180	90/100	4,4	20	5
	200	70/80	4,4	20	4
	200	90/100	4,4	20	5

Tests

Texture	Test	Result	
7500	UNE EN 16165:2022 Annex A	CLASS C	
ZERO	French normative XP P 05-010	PN 24	







Introducing the Kos Slate shower tray, an elegant and modern product featuring a unique side-mounted grid design. The slate texture adds a touch of sophistication to any bathroom, while the various size options make it suitable for any space.






Available colours



Standard sizes (cm)



80 x	
	200
	180
	160
	140
	120
	100

90 x	
	200
	180
	160
	140
	120
	100

100 x	
	200
	180
	160
	140
	120
	100






Kos Slate



Kos Slate crema 200x100 cm





COMPLEMENTS

Joint sealant

Cover

		Texture	Sizes (c	:m) Standa	rd Nat.	Made	Season	Ral/NCS
	Akron cover	Slate	34,3 x	.6	5	ð		
Trap (mm)								
250x49.4 49 49 49 49 49 49 49 49	Block trap							
Frame								
		Texture	Sizes (cm)					
	Frame	Slate	4,1 x 5					
Dryingarea								
~		Texture	Sizes (cm)					
	Drying area	Slate	100 x 100 x 2,3					
Skirt								
		Texture	Sizes (cm)					
	Skirt	Slate	60 - 220 x 9 x 1,6					
Installation m	aterials							
SAFEBAND	Basic waterproofing set			Kerdi-TS Schlüter Systems				
Turking and	Adhesive glue			Ultrabond MS Rapid				



Mapesil AC

Bespoke cut



Sizes

ī	B	A (cm)	B (cm)	C (cm)
		100	70/80/90/100	6,3
		120	70/80/90/100	6,3
А		140	70/80/90/100	6,3
		160	70/80/90/100	6,3
		180	70/80/90/100	6,3
	C	200	70/80/90/100	6,3

Tests

Texture	Test	Result
01.475	UNE EN 16165:2022 Annex A	CLASS C
SLATE	French normative XP P 05-010	PN 24





The Alma Slate shower tray combines modern style with timeless appeal. Alma Slate retains the charm of a stone effect, while its minimalist grid ensures more efficient water drainage. Customizable in size and color, the Alma Slate transforms your bathroom into a sophisticated and practical space.





Available colours



Standard sizes (cm)



80 x	
	200
	180
	160
	140
	120
	100

90 x	
	200
	180
	160
	140
	120
	100

100 x	
	200
	180
	160
	140
	120
	100







Alma Slate



Alma Slate blanco 200x100 cm





Grid

		Texture	Sizes (cm)	Standard	Nat. Made	Season	Ral/NCS
	Akron grid	Slate	26 x 6	\checkmark			
Trap (mm)							
250x49.4	Block trap						
Frame							
		Texture	Sizes (cm)				
	Frame	Slate	4.1 x 5				
Dryingarea							
		Texture	Sizes (cm)				
	Drying area	Slate	100 x 100 x 2,3				
Skirt							
		Texture	Sizes (cm)				
	Skirt	Slate	60 - 220 x 9 x 1,6				
Installation n	naterials						
SAFEBAND	Basic waterproofing se	t	Kerdi	-TS Schlüter Systems			
							\frown



Basic waterproofing set	Kerdi-TS Schlüter Systems	
Adhesive glue	Ultrabond MS Rapid	
Joint sealant	Mapesil AC	



Bespoke cut



Sizes

-	B	A (cm)	B (cm)	C (cm)
C		100	70/80/90/100	15
		120	70/80/90/100	15
А		140	70/80/90/100	25
		160	70/80/90/100	25
		180	70/80/90/100	25
		200	70/80/90/100	25

Tests

Texture	Test	Result
SLATE	UNE EN 16165:2022 Annex A	CLASS C
SLATE	French normative XP P 05-010	PN 24




Smart

The Smart Quiz shower tray represents the essence of Acquabella: cutting edge, creative and ground-breaking. An innovative design whose most distinctive feature is a geometric puzzle of Beton, Zero and Ethnic textures. Made-to-measure Smart Quiz shower trays have a central grid which is totally integrated into the lines of the shower tray to hide the drain.







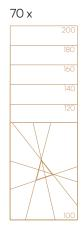
Smart

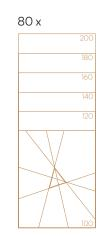
Shower trays


Available colours



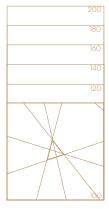
Standard sizes (cm)







100 x







Smart Quiz





Grid

 	Texture	Sizes (cm)	Standard	Nat. Made	Season	Ral/NCS
Akron Grid	Beton	17,6 x 17,6		V		V

Traps (mm)


	Standard trap	
	Vertical trap	
	Extraflat trap	
	High flow trap	
NOTE: Only one model of tran per	shower travis included	

Installation materials

SAFEBAND	Basic waterproofing set	Kerdi-TS Schlüter Systems	
- Supposed	Adhesive glue	Ultrabond MS Rapid	
N MICH	Joint sealant	Mapesil AC	



Bespoke cut



Sizes

	В	A (cm)	B (cm)	C (cm)
с		90	90	45
		100	70/80/90/100	50
A		120	70/80/90/100	60
		140	70/80/90/100	70
		160	70/80/90/100	80
		180	70/80/90/100	90
		200	70/80/90/100	100

Tests

Texture	Test	Result
0,117	UNE EN 16165:2022 Annex A	CLASS B
QUIZ	French normative XP P 05-010	PN 18



ΠŪ





The Flow Zero shower tray is designed to become one with water. Its design immerses us in a universe of calm and relaxation thanks to a refined minimalist style. Its gentle gradients, in keeping with the Zero texture, direct the water towards a grid integrated into the frame, capable of handling the large flow captured by the its surface.

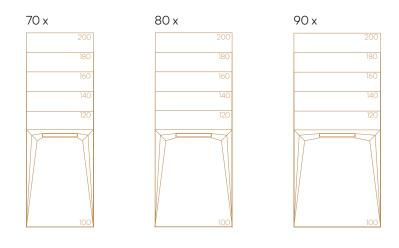


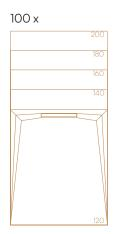
Flow z e r o

Available colours



Standard sizes (cm)









Flow Zero



Flow Zero nacar 200x100 cm





Flow Zero blanco 180x90 cm

Cover

Cover							
		Texture	Sizes (cm)	Standard	Nat. Made	Season	Ral/NCS
	Akron cover	Zero	36,1 x 3				
Trap (mm)							
300x19 8 02/040 318	Line standard trap						
Frame							
		Texture	Sizes (cm)				
	Frame	Zero	4,1×5				
Skirt							
		Texture	Sizes (cm)				
	Skirt	Zero	60 - 220 x 9 x 1,6				
Installation n	naterials						
FEBAND	Basic waterproofing se	st.	Kerdi-TS S	chlüter Systems			

SAFEBAN	Basic waterproofing set	Kerdi-TS Schlüter Systems	
VIII PRODO	Adhesive glue	Ultrabond MS Rapid	
No real provide the second sec	Joint sealant	Mapesil AC	



Sizes

	A (cm)	B (cm)	C (cm)
	100	70/80/90	5,6
	120	70/80/90/100	5,6
A	140	70/80/90/100	5,6
	160	70/80/90/100	5,6
	180	70/80/90/100	5,6
	200	70/80/90/100	5,6

Tests

Texture	Test	Result
7500	UNE EN 16165:2022 Annex A	CLASS C
ZERO	French normative XP P 05-010	PN 24



<u> 1</u>091

Installation

٦ř



Tempo Arabba represents a return to our origins, marked by design and craftsmanship. Looking as though made from fabric, it reproduces the appearance of hand-woven natural fibres with the care that Acquabella invests in every product. Its patterning plays with our visual perception, merging with a stone finish. A texture true to our desire to be different.



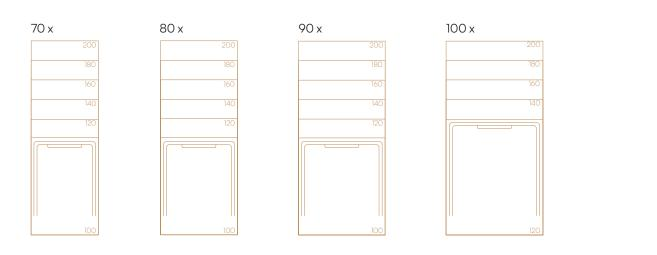




Available colours



Standard sizes (cm)







Tempo Arabba



Tempo Arabba capuccino 200x100 cm





Cover

		Texture	Sizes (cm)	Standard	Nat. Made	Season	Ral/NCS
	Akron cover	Arabba	34,6 x 2,8				
Trap (mm)							
300x19							

80	300x19 0 @ 40 318	Line standard trap		5

Skirt

	Texture	Sizes (cm)
Skirt	Arabba	60 - 220 x 9 x 1,6

Installation materials

SAFEBAND	Basic waterproofing set	Kerdi-TS Schlüter Systems	
TUPPINO	Adhesive glue	Ultrabond MS Rapid	
14000	Joint sealant	Mapesil AC	



Bespoke cut



Sizes

	A (cm)	B (cm)	C (cm)	D (cm)	E (cm)
	100	70/80/90	7,4	20	3,2
	120	70/80/90/100	7,4	20	3,2
A	140	70/80/90/100	7,4	20	3,2
	160	70/80/90/100	7,4	20	3,2
D	180	70/80/90/100	7,4	20	3,2
E	200	70/80/90/100	7,4	20	3,2


Tests

Texture	Test	Result
	UNE EN 16165:2022 Annex A	CLASS C
ARABBA	French normative XP P 05-010	PN 24





Inspired by the way the sea wears rock, Acquabella has launched its Areia Slate Evo made-to-measure shower tray. Its simple design takes the shower experience to another level thanks to the Slate Evo texture, a re-imagining of the traditional Slate texture that progressively falls away to the grid.







Available colours



Standard sizes (cm)

200
180
160
140
120
100

80 x	
	200
	 180
	 160
	 140
	 120
	100

90 x	
	200
	180
	160
	140
	120
	100

100 x	
	200
	180
	160
	140
	120





Areia Slate Evo



Areia Slate Evo crema 200x100 cm • Drying area crema 100x100 cm



Cover

Akron cover Slate Evo 16 x 12,5	Ral/NCS
	V

Traps (mm)



NOTE: Only one model of trap per shower tray is included.

Drying area

	Texture	Sizes (cm)	
Drying area	Slate	100 x 100 x 2.3	

Installation materials

SAFEBAND	Basic waterproofing set	Kerdi-TS Schlüter Systems	
Tur Real Property and the second s	Adhesive glue	Ultrabond MS Rapid	
Transferra	Joint sealant	Mapesil AC	



Bespoke cut



Sizes

B	A (cm)	B (cm)	C (cm)
	100	70/80/90	13,1
	120	70/80/90/100	13,1
A	140	70/80/90/100	13,1
	160	70/80/90/100	13,1
	180	70/80/90/100	13,1
	200	70/80/90/100	13,1

Tests

Texture	Test	Result
SLATE EVO	UNE EN 16165:2022 Annex A	CLASS C
	French normative XP P 05-010	PN 24








 $\underset{\scriptscriptstyle W \ A \ V \ E}{Natur}$

Acquabella presents the new Wave texture. Its design was inspired by the dynamic patterns seen in nature. Rings of varying heights embrace and trace an irregular grid, to give our Natur model. The result is a shower tray that exudes design and personality from every side.







Natur

Available colours




Standard sizes (cm)

70 x		
		200
		180
		160
		140
		120
	0	
		100

~ ~		
80 x		
		200
		180
		160
		140
		120
	0	
		100

90 x	
	200
	180
	160
	140
	120
	100
0	
	90







Natur Wave



Natur Wave crema 200x100 cm





COMPLEMENTS

Grid

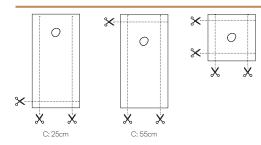
		Texture	Sizes (cm)	Standard	Nat. Made	Season	Ral/NCS
Ø	Akron Grid	Wave	14 x 13,9				V
Traps (mm)							
20105 12 12 12 10 10 10 10 10 10 10 10 10 10 10 10 10	Standard trap						V
	Vertical trap						



SAFEBAND	Basic waterproofing set	Kerdi-TS Schlüter Systems	
TUI RUGO	Adhesive glue	Ultrabond MS Rapid	
X MIOLOGI	Joint sealant	Mapesil AC	



Bespoke cut



Sizes

	B	A (cm)	B (cm)	C (cm)
	γ	100	70/80/90	25
		120	70/80/90/100	25
A		140	70/80/90/100	55
	160	70/80/90/100	55	
		180	70/80/90/100	55
		200	70/80/90/100	55

B	A (cm)	B (cm)	C (cm)
A	90	90	45
	100	100	50

Tests

Texture	Test	Result
	UNE EN 16165:2022 Annex A	CLASS C
WAVE	French normative XP P 05-010	PN 24

Shower trays





Fashion is cyclical but geometric shapes are a constant feature of design. Acquabella wants to convey that sense of unity and perfection through its Focus shower tray. It combines Beton's cement-like texture with a ring in the metal finish of your choice for the drain to provide a harmonic mix of materials.







Available colours




Available grids



Standard sizes (cm)





100 x	
	200
	180
	160
	140
	120
0	
	100





Focus Beton



Focus blanco Beton NCS S 2050-Y 160x80 cm



Focus negro Beton blanco 200x100 cm • Beton wallpanels blanco 250x100 cm

COMPLEMENTS

Grid

		Texture	Sizes (cm)	Standard	Nat. Made	Season	Ral/NCS
	Akron grid	Beton	Ø 10,6				
	Metal ring	Inox / Copper / Black / White	Ø 12,9				
Traps (mm)							
	Standard trap						$\mathbf{\langle}$



NOTE: Only one model of trap per shower tray is included.

Frame

	Texture	Sizes (cm)
Frame	Beton	4,1 x 5

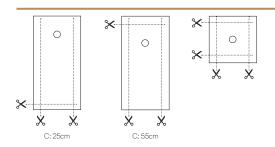
Skirt

 	Texture	Sizes (cm)	
Skirt	Beton	60 - 220 x 9 x 1,6	

SAFEBAND	Basic waterproofing set	Kerdi-TS Schlüter Systems	
TUPPINO DO	Adhesive glue	Ultrabond MS Rapid	
N HARREN	Joint sealant	Mapesil AC	




Bespoke cut



Sizes

	В	A (cm)	B (cm)	C (cm)
C	0	100	80/90	25
		120	80/90/100	25
A		140	80/90/100	55
		160	80/90/100	55
		180	80/90/100	55
		200	80/90/100	55



Tests

Texture	Test	Result
BETON	UNE EN 16165:2022 Annex A	CLASS C
	French normative XP P 05-010	PN 24

Product data Installation sheet manual



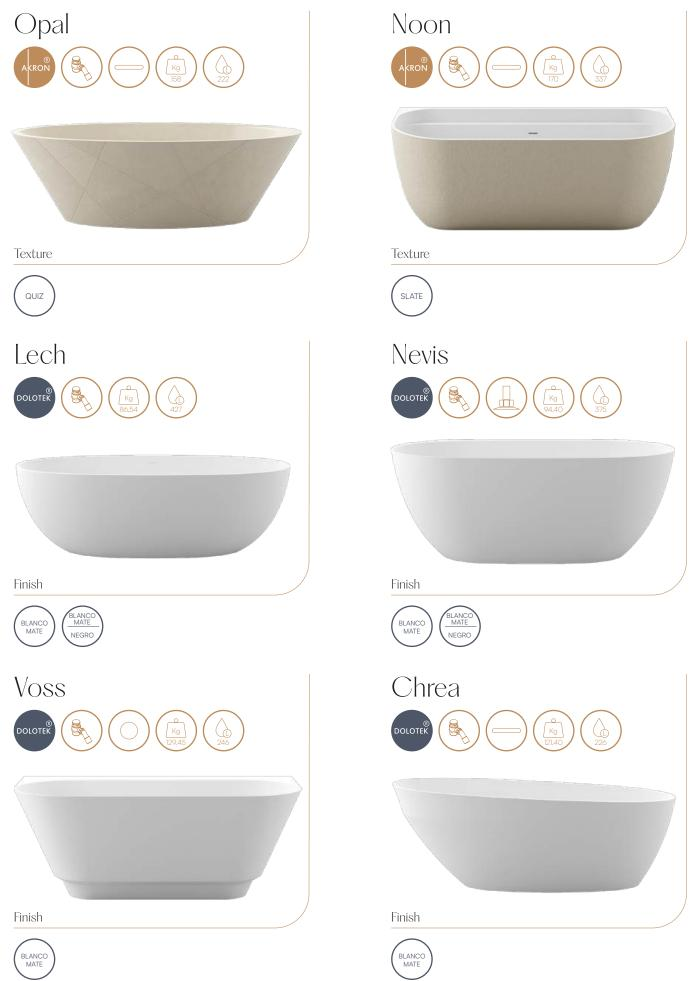





Bathtubs

Index	162-163
Opal Quiz	164-167
Noon Slate	168-171
Lech	172-173
Nevis	174-175
Voss	176-177
Chrea	178-179
Levi	180–181
Vars	182-183
Round	184-185
Volda	186-187

Bathtubs





300

. 345

Opal Quiz





Opal Quiz negro bathtub

.....

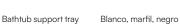
Accessories



Bathtub headrest

Negro

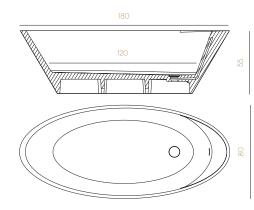
Finish



164







Available colours



Awards









Trap (mm)









Noon Slate





Noon Slate bathtub NCS S 2005-Y80R • Hera Zero wallpanels capuccino • Basic Slate wallpanels naca

Accessories

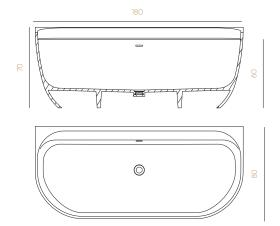


Texture





Standard sizes (cm)



Available colours





Awards



Trap (mm)




Installation materials



Bathtubs





Lech



DOLOTEK

Lech bathtub

Accessories



Bathtub headrest

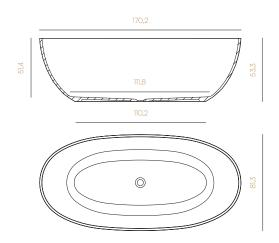
Negro

Finish



Bathtub support tray Blanco, marfil, negro





Trap (mm)









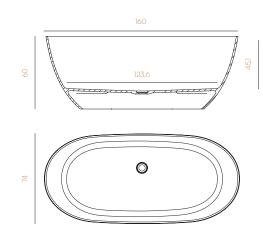
Nevis Colors bathtub • Art 62 shelf Zero blanco

Kg

Accessories









Trap (mm)





Voss



Voss bathtub

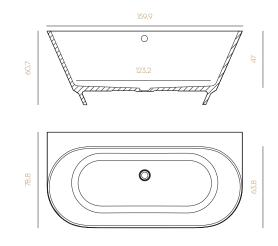
Kg

DOLOTEK

Accessories









Trap (mm)



Installation materials



Bathtubs

Chrea



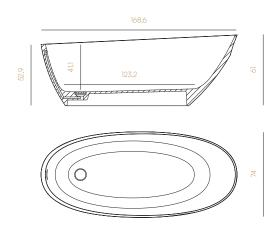


Chrea bathtub • Hera Zero wallpanels NCS S 1020-B90G 100x90 cm

Accessories







Bathtubs



Chrea bathtub • Hera Zero wallpanels NCS S 2050-Y 220x100 cm • Show blanco Slate stool NCS S 5540-R90B

Trap (mm)





Levi



Levi bathtub

Accessories



Bathtub headrest

Negro

Finish

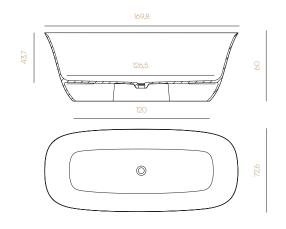


Bathtub support tray Blanco, marfil, negro





Standard sizes (cm)



Bathtubs



Trap (mm)



Installation materials



Vars





Vars bathtub

Accessories



Bathtub headrest

Negro

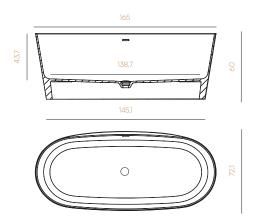
Bathtub support tray

Blanco, marfil, negro

Finish




Standard sizes (cm)





Trap (mm)



Installation materials



Round



Round bathtub

Kg

ØDOLOTEK

Accessories



Bathtub headrest

Negro

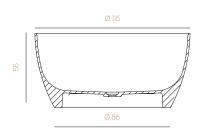
Finish

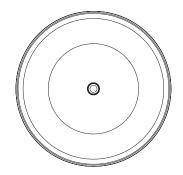


tray Blanco, marfil, negro



Standard sizes (cm)







Trap (mm)



Installation materials



Volda



Ø DOLOTEK

Volda bathtub

Kg

Accessories



Bathtub headrest

Negro

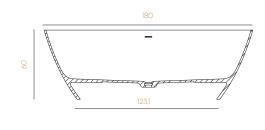
Finish

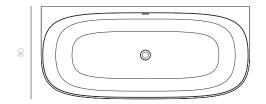


Bathtub support tray Blanco, marfil, negro



Standard sizes (cm)





Trap (mm)



Installation materials



Bathtubs





Wallpanels

Slim	190-193
Basic	194-197
Quiz	198-199
Hera	200-201
Muretto Vintage	202-203
Muretto Loft	204-205





Slim Advantages




Slim



Slim





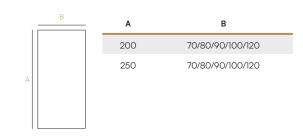
Slim Slate wallpanels crema 250x120 cm

Textures





Standard sizes (cm)



Available colours



See available colours on pages 20 to 23. Only standard colours, for other colours please consult minimum quantity.

Profiles



Installation materials





NOTE: the maximum dimensions of Akron products can vary by $\pm 0.5\%$ in length and width.

Basic






Basic Slate wallpanel niebla 250x100 cm





Basic Slate wallpanel NCS S 2030-Y40R 250x100 cm • Mini Slate worktop sand

Standard sizes (cm)



Available colours



Profiles

	Finish	
Final profile	Chrome	
Corner profile	Chrome	
Profile between panels	Chrome	

Installation materials





NOTE: the maximum dimensions of Akron products can vary by $\pm 0{,}5\%$ in length and width.





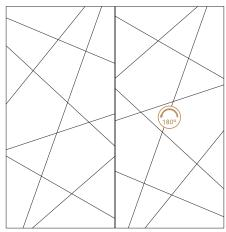






Quiz wallpanels blanco 250x120 cm • One CF Beton worktop crema 240x50 cm • On-Top Colors Circle XL basins Beton NCS \$ 3050-Y80R • Moon mirrors Beton NCS \$ 3050-Y80R

Installation



Texture





Quiz wallpanels blanco 250x100 cm • Quiz wallpanels negro 250x100 cm • Smart Quiz blanco 200x100 cm

Standard sizes (cm)



Available colours



Profiles

	Finish	
Final profile	Chrome	
Corner profile	Chrome	
Profile between panels	Chrome	

Installation materials





Hera





Hera Zero wallpanels capuccino 250x100 cm \cdot Halo Slate negro 200x100 cm




zero




Hera Zero wallpanels NCS S 1020-B90G 240x120 cm

Standard sizes (cm)



Installation



Available colours



Installation materials








Installation manual

Muretto Vintage





Muretto Vintage NCS S 3020-G30Y 120x45 cm



Muretto Vintage blanco 240x120 cm

Ultrabond MS Rapid

Mapesil AC


Installation materials

Adhesive glue

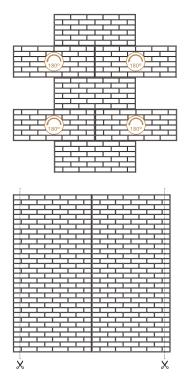
Joint sealant

Standard sizes (cm)





Installation



Available colours



2





manual

Muretto Loft






Muretto Loft XL NCS S 4030-Y80R 250x120 cm

Texture






Standard sizes (cm)



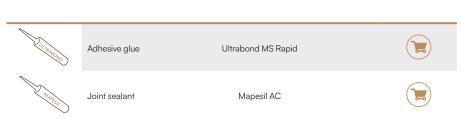
Installation







Installation materials







Installation

manual

Wallpanels





Worktops

Integra	208-215
Mini	216-219
Infinity	220-227
One	228-231
Moiwa	232-235
Tai	236-239
Kivu	240-243
Tana	244-247

CF: Worktop with downstand \cdot CFR: Worktop with short downstand \cdot SF: Worktop with no downstand. Sx: Basin shifted left \cdot Dx: Basin shifted righ.

Integra





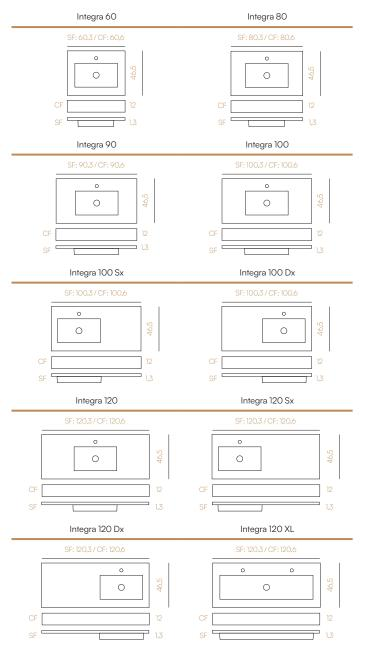
Texture





Integra SF: tap hole included, centred with respect to the basin. Integra CF: tap hole included, centred with respect to the basin. Possibility, on request, of not including it.

Standard sizes (cm)



Available colours



Integra 2





Integra 2 CF 140 Slate capuccino • Basic Slate wallpanels blanco 250x100 cm • Urban mirror

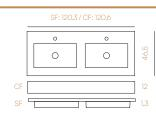
Texture



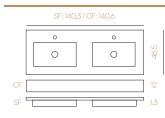


Standard sizes (cm)

Integra-2 120



Integra-2140





See available colours on pages 20 to 23





COMPLEMENTS

Basins

	Sizes (cm)	Integra 60	Integra 80	Integra 90	Integra 100	Integra 120	Integra 120 XL	Integra-2 120	Integra-2 140
	26,7 x 50 x 9								
	26,7 x 104 x 9								
Drains									
		F	Finish						
	Akron clic-clac dra	in Chroi	me / Black						
	Akron free drain	Chro	me / Black						
Upstand									
		Т	exture	Sizes (cm)					
	Upstand		Slate	60 - 140 x 3 x 1,6					
Towel rail				Sizes (cm)					Integra CF
				Sizes (CIII)					
	Front towel rail Sho	w		40 x 4					
Fixing syste	em							L	
								Integra CF	Integra SF
	Fixing system								-
Installation materials									
VIII PAGOO	Adhesive glue			Ultr	abond MS Rapid				
141751	Joint sealant				Mapesil AC				
Product data sheet Installation manual Image: State of the state of									



Mini





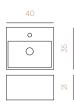
Mini Slate blanco • Basic Slate wallpanel NCS S 4020-R90B 250x120 cm • Urban mirror

Texture





Standard sizes (cm)







Basins

	Sizes (cm)			
	23,4 x 38 x 12,1			\checkmark
Drains		Finish		

Akron clic-clac drain	Chrome / Black	
Akron free drain	Chrome / Black	

Fixing system

	Finish	
Fixing system	Shiny stainless / Black	

Installation materials

La realizado	Adhesive glue	Ultrabond MS Rapid	
No Contraction	Joint sealant	Mapesil AC	









Infinity

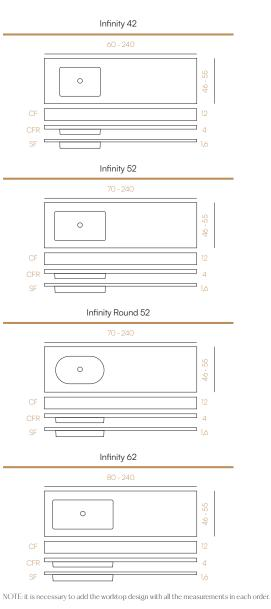




Infinity 52 CF Arabba capuccino 200x50 cm · Tempo Arabba capuccino 200x100 cm · Basic Arabba wallpanels blanco 250x100 cm · Show 80 Arabba furniture crema · Moon Arabba mirror crema







Available colours



Order form



Infinity 2



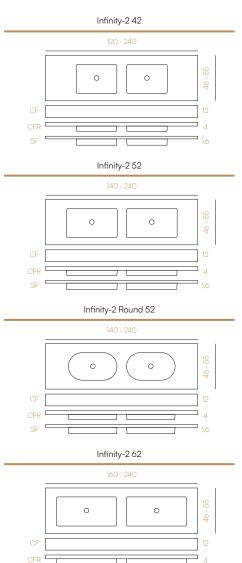


Infinity-2.52 CF Arabba crema 200x50 cm • Show 90 Arabba furniture crema • Basic Arabba wallpanels blanco 250x120 cm









NOTE: it is necessary to add the worktop design with all the measurements in each order.

Available colours



Order form







Basins

		Sizes (cm)	Worktop size	Infinity 42	Infinity 52	Infinity 62
	Basin 42	30 x 42 x 10	Infinity 60 - 240			
Basin 42	Basin 42	50 x 42 x 10	Infinity-2 120 - 240			
		30 x 52 x 10	Infinity 70 - 240			
	Basin 52	50 x 52 x 10	Infinity-2 140 - 240			
	Basin 52 Round	30 x 52 x 10	Infinity 70 - 240			
	Basin 52 Round	50 x 52 x 10	Infinity-2 140 - 240			
	Basin 62	30 x 62 x 10	Infinity 80 - 240			
	Dasiii Oz	50 X 02 X 10	Infinity-2 160 - 240			

Drains

 	Finish	
Akron clic-clac drain	Chrome / Black	
Akron free drain	Chrome / Black	

Upstand

 	Texture	Sizes (cm)	
Upstand	Slate	60 - 240 x 3 x 1,6	

Towel rail

 	Sizes (cm)	
Front towel rail Show	40 x 4	
Right towel rail Show	40 x 4	
Left towel rail Show	40 x 4	

Fixing system

 	Infinity CF	Infinity CFR	Infinity SF
Fixing system			-

sheet

Product data Installation manual





Installation materials



One





One CF Beton NCS \$ 4020-B30G 121x46 cm







 $\ensuremath{\mathsf{NOTE}}$ it is necessary to add the worktop design with all the measurements in each order.

Available colours



Order form



Bathtub support tray

Worktops

Upstand

 	Texture	Sizes (cm)	
Upstand	Arabba / Slate / Beton / Nude / Zero	60 - 240 x 3 x 1,6	

Towel rail

	Sizes (cm)	One CF
Front towel rail Show	40 x 4	
Right towel rail Show	40 x 4	
Left towel rail Show	40 x 4	

Fixing system


	One CF	One CFR	One SF
Fixing system		V	-

Installation materials

Viu re 2010	Adhesive glue	Ultrabond MS Rapid	
Notest	Joint sealant	Mapesil AC	







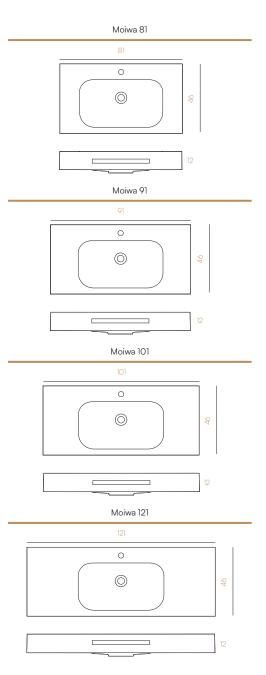
Moiwa





Moiwa 121 • Show 90 Quiz furniture NCS S 3020-R90B • Moon Beton mirror NCS S 3020-R90B





Drains



	Finish	Cover finish	
Clic-clac drain	Chrome	Chrome	
Free outlet drain	Chrome	Chrome	
Pop Down drain	Chrome	Chrome	
Flat drain	Chrome	Chrome	

Towel rail

 	Sizes (cm)	
Moiwa towel rail	50 x 5	V

Fixing system

Fixing system	\checkmark

Installation materials





Installation manual





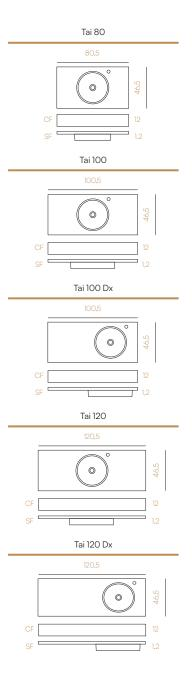


Tai










Drain







Product data sheet

Installation manual





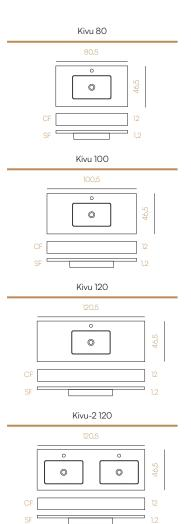


Kivu









Drain



Fixing system



Installation materials



Included 📜 Optional

Product data sheet

Installation manual



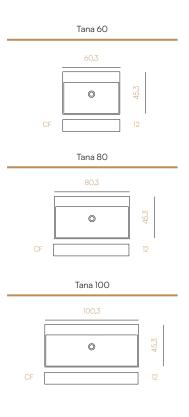




Tana







Drain





Product data sheet

Installation manual











Basins

Delia	250-251
On-Top	252-255
Chrea	256-257
Levi	258-259
Vars	260-261
Venet	262-263
Echo	264-265
Tai	266-267
Kivu	268-269

Basins

Delia





Delia Zero basin forest

Drains



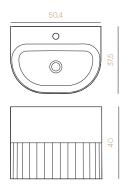
Texture





Delia Zero basin NCS S 4020-B30G

Standard sizes (cm)



Award



2022 **WINNER**

Complement





Basins

Available colours



Integra SF



Fixing system



Installation materials







On-Top





On-top Rectangle XL Beton basins NCS S 3040-Y60R • One CF worktop Beton nacar 220x50 cm • One CFR worktop Beton nacar 220x50 cm • Arabba sand wallpanels 250 x 90 cm

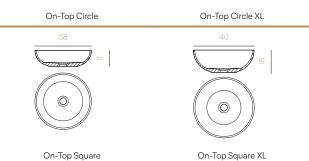
Texture





On-top Square XL Slate basin cemento • One CF Zero worktop blanco 220x46 cm • Basic Slate wallpanels crema



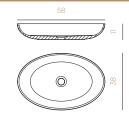


On-Top Square

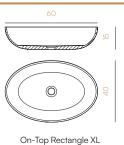




On-Top Oval XL



On-Top Oval



On-Top Rectangle





Basins

NOTE: 5 cm diameter drain.

Available colours



See available colours on pages 20 to 23



On-top Colors Circle Beton basin NCS S 3050-Y80R • One CF Beton worktop crema 180x46 cm

COMPLEMENTS

Drains



Installation materials



Product data sheet











Chrea







Drain

Dolotek clic-clac drain

Finish Cover finish Chrome

Blanco mate

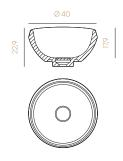


256



Chrea basin • One CF Slate worktop NCS S 4020-B90G • Basic Slate wallpanels NCS S 2010-G20Y 100x105 cm • Moon Slate mirror NCS S 2010-G20Y

Standard sizes (cm)



Installation materials



Product data sheet



Installation

manual

Basins







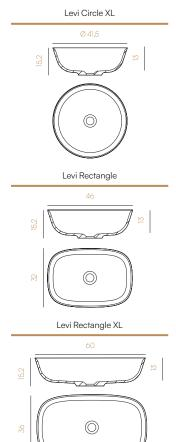
Levi Rectangle basin

Drains

_

	Finish	Cover finish	
Clic-clac drain	Chrome	Chrome	
Free outlet drain	Chrome	Chrome	
Pop Down drain	Chrome	Chrome	
Flat drain	Chrome	Chrome	

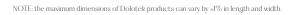




Basins

Installation materials





Product data sheet




Installation manual

Vars





Drains



Vars Rectangle XL basin







Installation

manual

Product data

sheet

Ģ

Basins

Venet





Drains

	Finish	Cover finish	
Clic-clac drain	Chrome	Chrome	
Free outlet drain	Chrome	Chrome	
Pop Down drain	Chrome	Chrome	
Flat drain	Chrome	Chrome	



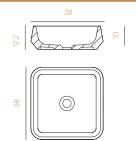
 $Venet \ Rectangle \ basin \cdot Urban \ furniture \ blanco \ 120 \ cm \cdot Urban \ mirror \cdot Basic \ Beton \ wallpanel \ blanco \ 250x100 \ cm \ blanco \ 120 \ cm \ blanco \$

Standard sizes (cm)

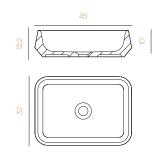




Venet Square



Vars Rectangle



Installation materials

Product data
Installation

Joint sealant
Mapesil AC

Basins

Echo





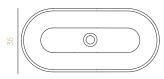
Drains



Echo 60 mate basin



Standard sizes (cm) Echo 40 40 ច្រ THE SHOW \bigcirc Echo 60 60 Ø The second \bigcirc Echo 75 TR No. d same



Cover



Installation materials





Basins

Tai

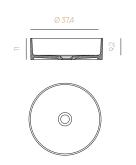


Drain



266





Installation materials

Joint sealant



Mapesil AC



Product data sheet Installation manual



Basins

Kivu



Kivu 45 basin • One SF Zero worktop crema 100x46 cm • Hera Zero wallpanel forest 250x40 cm • Basic Zero wallpanels marfil 250x100 cm • Urban 100 madera furniture

Drains



Clic-clac drain Solid Surface

Blanco

Cover finish

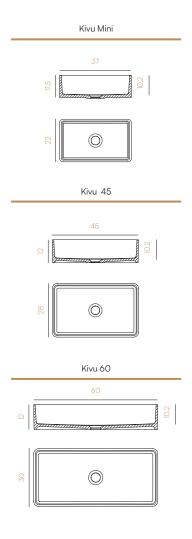
Chrome

Finish



268





Installation materials



Mapesil AC



Product data sheet Installation manual



Basins



Totems

lcon	272-273
Levi	274-275
Vars	276-277

lcon





Icon Slate totem NCS S 6020-B90G • Basic Slate wallpanels marfil 250x120 cm

Drains



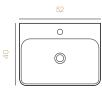


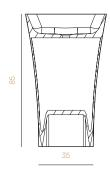




Icon Slate to tem blanco ${\scriptstyle \bullet}$ Basic Slate wallpanel NCS S 0530–Y80R 100x100 cm

Standard sizes (cm)






Available colours



Fixing system



Installation materials



Product data sheet



Installation manual







Levi totem


Drain

	Finish	Cover finish	
Clic-clac drain with overflow	Chrome	Chrome	





Fixing system



Installation materials





Installation manual

Totems

Vars





Vars totem

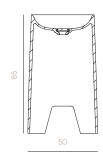
Drains

	Finish	Cover finish	
Pop Down drain	Chrome	Chrome	
Flat drain	Chrome	Chrome	

NOTE: the maximum dimensions of Dolotek products can vary by $\pm 1\%$ in length and width.







Cover



Installation materials



Product data sheet

duct data Installation manual



277

Totems



Furniture and accessories

Artic furniture	280-281
Delia furniture	282-283
Integra furniture	284-285
Integra floor standing furniture	286-287
Urban furniture	288-289
Show furniture	290-291
Show closet	292
Show stool	293
Show shelf	294
Art shelf	295
Box shelf	296
Cladding for toilet	297
Urban mirror	298
Moon mirror	299



Artic furniture



Artic furniture blanco 80/40 · Integra Slate NCS S 2005-Y80R 80x46,5 cm · One Slate NCS S 2005-Y80R 40x46,5 cm

Finishes

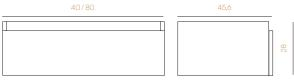




Artic furniture madera 80/40 • One CF Zero NCS S 4020–B30G 121x46 cm • Echo basin mate 60

Standard sizes (cm)

40/80



NOTE: worktop not included with Artic furniture. NOTE: the Artic furniture can be combined with any of our worktops with central drainage. Worktops Infinity and Infinity 2 must be without tap hole.

Product data sheet





Installation manual

Delia furniture

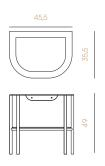




Delia Zero furnitures NCS S 2010-G20Y • Delia Zero forest • Urban mirror • Basic Slate wallpanels crema 250x85 cm

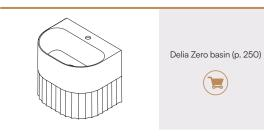







NOTE: Delia Basin not included with Delia furniture.

Complement





Available colours



Product data sheet

ta Installation manual





NOTE: the maximum dimensions of Akron products can vary by $\pm 0.5\%$ in length and width.

Integra furniture



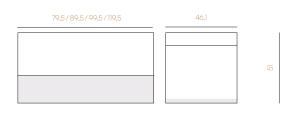


Integra furniture 100 Slate blanco • Integra SF 120 Slate blanco • Urban mirror









NOTE: worktop not included with Integra furniture.



Integra 2 SF 120 Slate blanco • Integra furniture 120 Slate blanco • Basic Slate wallpanels blanco 250x120 cm

Available colours



See available colours on pages 20 to 23.

Product data sheet

Installation

Furniture and accessories

Integra floor standing furniture



Integra floor standing furniture 120 Slate lava • Integra SF 120 SX Slate lava • Urban mirror



arabba slate beton nude zero

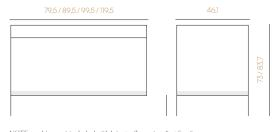


Integra floor standing furniture 120 Beton blanco • One SF Beton blanco 120x46,5 cm • Quiz wallpanel NCS S 6020-B30G 240x120 cm



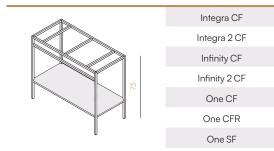
Integra floor standing furniture 120 Slate blanco • Integra SF 120 SX Slate blanco

Standard sizes (cm)




NOTE: worktop not included with Integra floor standing furniture.

Height (cm)







Available colours



See available colours on pages 20 to 23.

Product data sheet

Installation

manual

Urban furniture



Urban furniture madera 120 cm • Integra SF 120XL Slate negro • Basic Slate wallpanels blanco 250x120 cm • Urban mirror





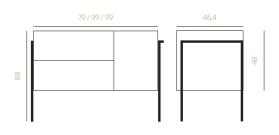




Complement



Standard sizes (cm)



NOTE: worktop not included with Urban furniture. NOTE: the Urban furniture can be accompanied by any of our worktops as long as it conforms to the following parameters: length 80,100 or 120 cm - width 46 cm - dran position centered.

> Product data sheet

Installation manual





Show furniture





Show furniture 80 Arabba crema • Infinity 52 CF Arabba capuccino 200x50 cm






Show furniture 80 Slate terracota

Standard sizes (cm)

80/90



Available colours



Product data sheet

Installation



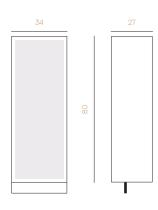
manual

291

Show closet



Standard sizes (cm)



Available colours



arabba quiz slate beton nude zero



Textures

Show stool



Show stool blanco Slate NCS S 5540-R90B • Chrea bathtub

Standard sizes (cm)













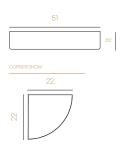
NOTE: available frame in shiny stainless steel, white and black. NOTE: the maximum dimensions of Akron products can vary by $\pm 0.5\%$ in length and width.

Show shelf



Show shelf blanco Beton blanco ${\scriptstyle \bullet}$ Basic Beton wallpanel crema 250x100 cm





Available colours



See available colours on pages 20 to 23.



Corner Show shelf negro Slate lava ${\boldsymbol{\cdot}}$ Basic Slate wallpanels marfil



NOTE: available frame in stainless steel, white and black. NOTE: the maximum dimensions of Akron products can vary by $\pm 0.5\%$ in length and width.



Product data sheet

Installation manual





Artshelf



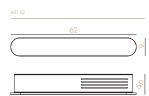
Art Shelf 62 Zero crema \cdot Art Shelf 33 Zero crema \cdot Muretto Loft oliva 250x120 cm

zero

hera

Standard sizes (cm)









Available colours





Corner Art shelf Zero blanco





NOTE: available frame in stainless steel, white and black. NOTE: the maximum dimensions of Akron products can vary by $\pm 0.5\%$ in length and width.

beton

nude

Textures

slate

arabba

Furniture and accessories

Boxshelf



Standard sizes (cm)



Box shelf 50 Beton NCS S 2050-Y • Basic Beton wallpanels sand 250x50 cm





Available colours

See available colours on pages 20 to 23.

Installation

manual

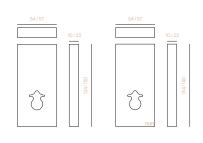


NOTE: the maximum dimensions of Akron products can vary by $\pm 0,5\%$ in length and width.

Cladding for toilet



Standard sizes (cm)



Available colours



Cladding for toilet Zero negro





Product data



Installation


NOTE: the maximum dimensions of Akron products can vary by $\pm 0.5\%$ in length and width.

Urban mirror



Urban mirrors • On-Top Rectangle XL Beton basin NCS S 3040-Y60R • One CF Beton nacar 220x50 cm • Basic Arabba wallpanels sand 250x100 cm

Standard sizes (cm)



Installation





Product data

sheet



manual

Moonmirror



Standard sizes (cm)







Moon mirror Slate crema • Chrea basins • Basic Beton panels blanco 250x100 cm

zero



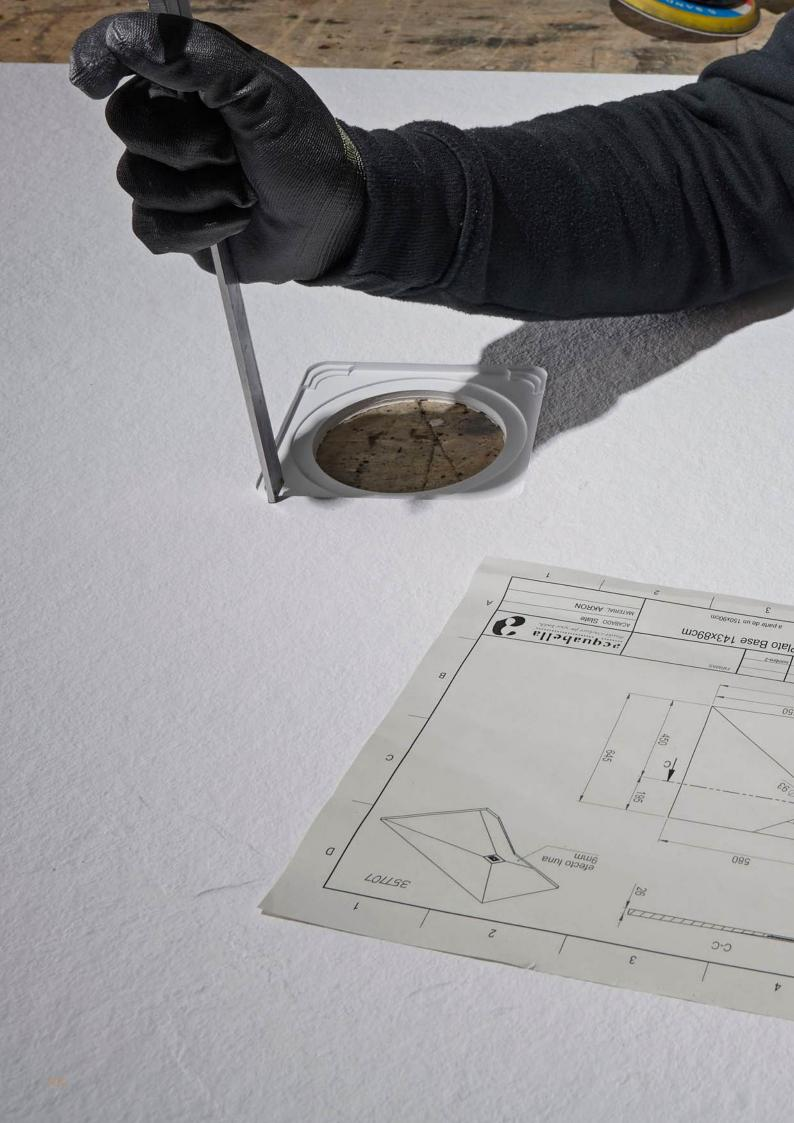


Product data Installation sheet manual



NOTE: the maximum dimensions of Akron products can vary by $\pm 0.5\%$ in length and width.







Technical information

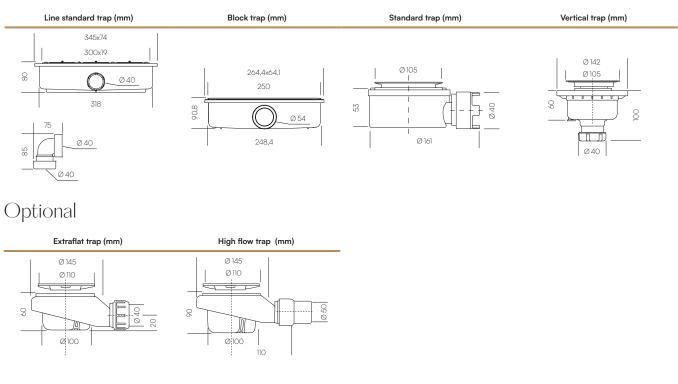
Available traps	302-303
Shower trays complements	304-305
Bathtubs complements	306-307
Totems complements	306-307
Worktops complements	308-309
Basins complements	310-311
Akron certifications	312
Dolotek certifications	313
Solid Surface certifications	313
Akron products characteristics	314
Use and maintenance	315
Repair	316-317
General sales conditions	318-319

Technical information

Available traps

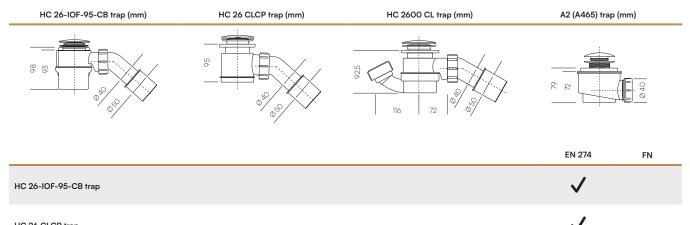
SHOWER TRAYS

Standard



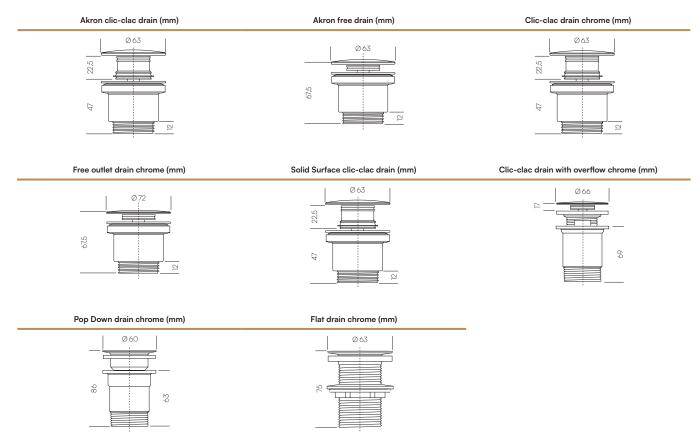
	EN 274	FN
Line standard trap		
Block trap		
Standard trap	\checkmark	
Vertical trap		
Extraflat trap		
High flow trap	\checkmark	\checkmark

BATHTUBS Standard



HC 26 CLCP trap	\checkmark
HC 2600 CL trap	\checkmark
A2 (A465) trap	\checkmark

WORKTOPS, BASINS AND TOTEMS



Shower trays complements

	Standard	Nat. Made	Season	Ral/NCS	Base Slate	Base Beton	Base Zero	Base Nude
Line standard trap								
Block trap								
Standard trap								
Vertical trap								
Extraflat trap								
High flow trap								
Frame (5x4,1 cm)								
Drying area								
Skirt								
Base /Arq Stainless steel grid								
Base / Arq Akron grid (Mia, Geo, Lux)								
Rejilla Akron Unic Slate (Deco, Dune, Drop)								
Halo Akron cover								
Kos Slate Akron cover								
Alma Slate Akron grid								
Smart Quiz Akron								
Flow Zero Akron cover								
Tempo Arabba Akron								
Areia Slate Evo Akron								
Natur Wave Akron grid								
Focus Beton Akron								
Focus Beton metal ring								

Vincluded Diptional Available

Arq Zero	Unic Slate	Halo Slate	Halo Zero	Kos Slate	Alma Slate	Smart Quiz	Flow Zero	Tempo Arabba	Areia Slate Evo	Natur Wave	Focus Beton





305

Bathtubs complements

	Standard	Nat. Made	Season	Ral/NCS	Blanco mate	Opal Quiz	Noon Slate
Akron Akron							
Dolotek Dolotek							
HC 26-IOF-95-CB drain							
HC 26 CLCP drain							
HC 2600 CL drain							
A2 (A465) drain							
Integrated overflow							
Chrome overflow							
Adjustable legs							
Bathtub headrest							
Bathtub support tray							

Totems complements

	Sta	andard	Nat. Made	Season	Ral/NCS	Blanco mate	lcon	Levi
Akron Akron	(
Akron clic-clac drain chrome / black								
Akron free drain chrome / black								
Clic-clac drain with overflow chrome								
Pop Down drain chrome								
Flat drain chrome								
Dolotek cover								
Fixing system								
Overflow								

Vincluded Diptional Available



Lech	Nevis	Voss	Chrea	Levi	Vars	Round	Volda
							\checkmark
							\checkmark

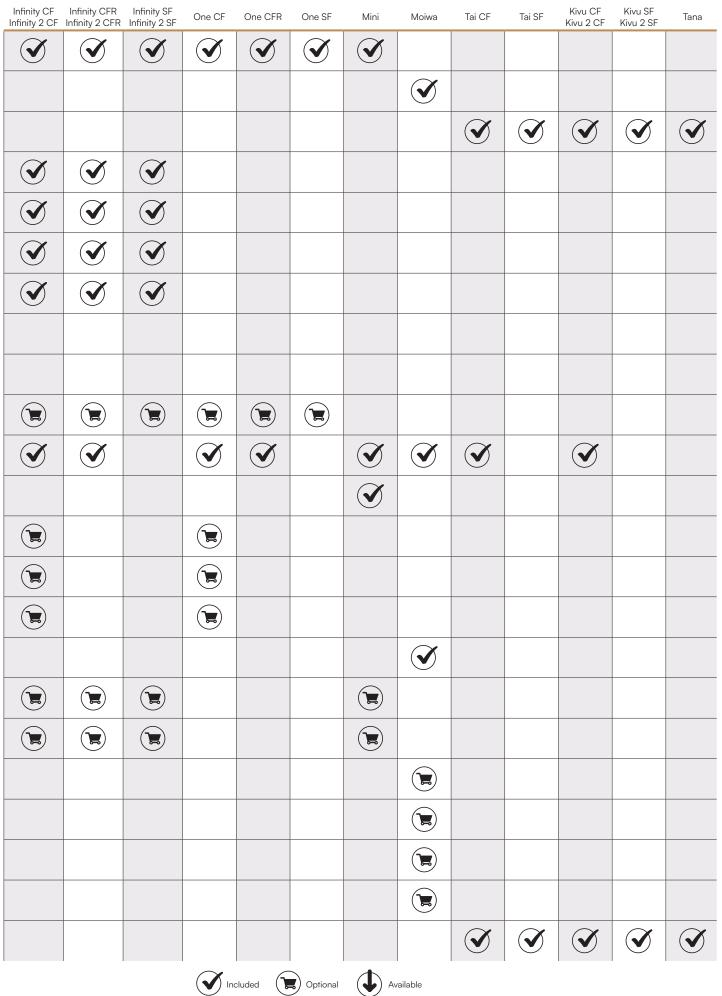
Vars





Worktops complements

	Standard	Nat. Made	Season	Ral/NCS	Blanco mate	Integra CF Integra 2 CF	Integra SF Integra 2 SF	Integra CF 120XL	Integra SF 120XL
Akron Akron							\checkmark	\checkmark	
Dolotek									
SOLID SURFACE Solid Surface									
Basin 42 (30 x 42 cm)									
Basin 52 (30 x 52 cm)									
Basin 52 Round (30 x 52 cm)									
Basin 62 (30 x 62 cm)									
Basin 50 (26,7 x 50 cm)						\checkmark	\checkmark		
Basin 104 (26,7 x 104 cm)								\checkmark	\checkmark
Upstand									
Fixing system									
Towel rail /									
Front towel rail									
Show (40 x 4 cm) Right towel rail									
Show (40 x 4 cm)									
Show (40 x 4 cm)									
Moiwa towel rail (50 x 5 cm)									
Akron clic-clac drain chrome / black									
Akron free drain chrome / black									
Clic-clac drain chrome									
Free outlet drain chrome									
Pop Down drain chrome									
Flat drain chrome									
Solid Surface clic-clac drain									
			Included	 () Optior	l nal (†) Available	I		I
		\bigcirc		\smile					



309

Basins complements

	Standard	Nat. Made	Season	Ral/NCS	Blanco mate	Blanco brillo	Delia
Akron Akron							\checkmark
Dolotek							
SOLID SURFACE Solid Surface							
Akron clic-clac drain chrome / black							
Akron free drain chrome / black							
Dolotek clic-clac drain chrome							
Solid Surface clic- clac drain chrome							
Clic-clac drain chrome							
Free outlet drain chrome							
Pop Down drain chrome							
Flat drain chrome							
Dolotek cover							



On-Top	Chrea	Levi	Vars	Venet	Echo	Kivu	Таі
V							
			V		V		







Akron certifications

Quality management system certificate

Management system of	Businesses	Result	Standard
Construplas, S.L.U.		X	ISO 9001:2015
	Design, manufacture and sale of shower trays. Design and sale of bathroom accessories	$\mathbf{\overline{X}}$	ISO 14001:2015
		X	ISO 45001:2018

Assessment of compliance of shower trays for household use \ast

Product	Test	Result	Standard	
Shower tray	Cleanability		UNE EN 14527:2016 + A1:2019	
	Stability of the bottom			
	Chemical resistance	R R R R R R R R R R R R R R R R R R R		
	Resistance to temperature changes			

* Under UNE-EN 14527:2016 + A1:2019, domestic use includes use in hotels, student residences, hospitals and similar premises.

Determination of anti-slip properties

Product	Test	Realised	Standard
Shower tray	Critical angle of slip. Unshod wet areas	\mathbf{X}	UNE EN 16165:2022 Annex A

Functional requirements for sanitary fittings

Product	Test	Result	Standard
Worktop	Load resistance		UNE EN 14688:2016 + A1:2019
	Water crainage		
	Resistance to temperature changes		
	Resistance to chemicals and dyes		
	Cleanability		

Asessment of compliance of domestic bathtubs

Product	Test	Result	Standard
Bathtub	Cleanability		UNE EN 14516:2017 + A1:2019
	Stability of the bottom of the bathtub		
	Resistance to chemicals and dyes		

Chemical agents test

Туре	Reactivo	Result	Standard	
Acids	Acetic acid (CH3COOH) 10% v/v			
Alkalis	Sodium hydroxide (NaOH) 5% v/v			
Alcohols	Ethanol (C2H5OH) 70% v/v		UNE EN 14527:2016 + A1:2019	
Bleaching agents	Sodium hypochlorite (NaOCI) 5% of active chlotine (Cl2)			
Staining agents	Methylene blue 1% m/m			

* The decolorant specified above may be replaced by sodium percarbonate (2NA2CO3 - 3H2O2) prepared as follows: Dissolve 1 g of a commercially available powdered sodium percarbonate-based decolorant containing 15% to 30 % of the active component in 100 ml of deionised water at room temperature.

Dolotek certifications

Declaration of performance numbers – Regulation (UE) nº 305/2011 Annex III *

Product	Basic characteristic	Result	Standard
	Cleanability	X	EN 14688
	Load resistance		
Basin / Totem / Worktop	Drain		
	Durability		
	Resistance to temperature changes		

* Tests were conducted by the Construction Technology Institute, member of the European Organisation of Technical Assessment (EOTA).

Product	Basic characteristic	Result	Standard
Bathtub	Cleanability	\mathbf{X}	EN 14516
	Durability		
	Resistance to temperature changes		

* Tests were conducted by the Construction Technology Institute, member of the European Organisation of Technical Assessment (EOTA).

Resistance to chemical reagents and dyes *

Туре	Reagent	Removal method	Efects	Result	Standard
Acids	Acetic acid (CH3COOH) 10% v/v				
Alkalis	Sodium hydroxide (NaOH) 5% v/v				
Alcohols	Etanol (C2H5OH) 70% v/v		No discolorations (stains)		
Bleaching agents	Sodium hypochlorite (NaOCI) 5% of active chlotine (Cl2)	Deionised water	or damage to the usable surface were established	\bowtie	EN 14688
Staining agents	Methylene blue 1% m/m				
Salts	Sodium chloride (NaCl) 170 g7l, diluted with water to 50%				

* The test was conducted in accordance with the description in item 5.5 of the EN 14688:2006 European Standard using all the chemical reagents provided in Table 2 of this document.

Solid Surface certifications

Functional requirements for sanitary fittings

Product	Test	Result	Standard
Basin	Water crainage	X	UNE EN 14688:2016 + A1:2019
	Resistance to temperature changes		
	Resistance to chemicals and dyes		
	Cleanability		
	Durability		

Akron products characteristics

Packing and shipping conditions

All Akron shower trays are individually packed in a wood box according to the shower tray measures. Box contains shower tray completely protected and also:

1/Installation instructions in different languages.

2/AISI 304 stainless steel grid or Akron grid. High precision laser cut and polished, exclusive design from ACQUABELLA. Ready to install over trap.

3 / All our shower trays are supplied with a high quality syphonic shower trap (waste) according to the European standards. Claims for damage are not accepted once the POD is signed.

Use and maintenance conditions

A correct care of your AKRON shower tray from ACQUABELLA will let you enjoy it for many years. On a daily routine basis, a simple water wash out and a good ventilation of the bathroom is enough. When a more thorough cleaning is needed, cleaning must be performed only with water, regular house cleaning soap and a NON abrasive sponge. DO NOT USE any kind scourer or scrubber. AVOID USING CLEANING PRODUCTS CONTAINING SOLVENTS OR ACIDS. DO NOT USE ANY KIND OR ABRASIVE PRODUCT OR CLOTH.

It is most important to protect the shower tray against possible hits and scratches during the installation process. A cardboard sheet is also provided in the box for this purposes. Using this protective cardboard will also help to avoid mortar, cement, adhesive or even painting remains to stain shower tray. We strongly recommend to protect shower tray during the installation process.

Please be especially careful with the special cement grouts used for ceramic tiles or stone. These products usually contain lime, sands and resins and if they end drying on the shower tray surface, this results in a stain difficult to clean. To avoid letting these products fry on the shower tray surface, wash out it with regularly and with plenty of water and leave the shower tray without any residue. SO, PROTECT WITH CARTON BOARD AND RAISE WITH WATER ANY RESIDUE BEFORE IT DRIES.

In case mortar or cement grout have finally stained the shower tray, FILA DETERDEK should be used at the end of the work.

Special shower tray

ACQUABELLA Akron shower trays, with the exception of the Arq and Flow models, can be supplied made to measure. When cutting to exact size, we perform straight cuts. It is not possible to cut arc, bends or curved shapes.

When ordering a "cut to size" ACQUABELLA Akron shower tray it is important: 1/ Indicate the final length of the shower tray in cm (if you wish to cut in length). 2/ Indicate the final width of the shower tray in cm. (If you wish to cut in width). 3/ Draw a sketch of the exact required sizes and shape of the shower tray.

On written request, the cut side can also be ordered painted on the same colour of the shower tray, but please note, the cut side always loses the texture.

Installing replacing panels and elevation supplements

ACQUABELLA Akron shower tray completes its line with replacing panels to attach to the bathroom wall and also elevation supplements. These products are available on request. Akron products can be cut using circular saws or grinding machines with diamond discs, as those usually used building.

Fixing of the various elements must be carried out using ULTRABOND or similar and sealing with non-acidic silicone.

Repairing an Acquabella Akron shower tray

In most cases it is possible to repair the surface of a shower tray deteriorated by on improper use. A repair kit is available. This kit must be ordered specifying the colour of the shower tray to repair.

To apply the polyurethane repair lacquert, first apply cleaning alcohol to the area to remove dirt and grease. Apply paint with a small paint roller. Leave 48/72 hours for proper drying, do not touch the area while drying, do not use the shower tray in this time.

FAQ'S (frequent asked questions)

• What tool to use for cutting Akron shower tray or panels?

Circular saw with diamond disc, similar to those use for cutting stone, ceramic tiles, etc.

• What cleaning products can be used for AKRON shower trays and worktops?

To clean any traces of glue and cement mortar joints use a descaler called Fugasoap (KERAKOLL), DETERDEK from FILA brand, because it is specific for the removal of debris from construction works, also used for the removal of other components such as salt, rust and lime, please read the instructions. DO NOT RUB, let the product act; NEVER USE PADS (SCOTCH BRITE, or NATURAL FIBER) nor SOLVENTS, ACID, ALKALI OR ABRASIVE. After cleaning, rinse thoroughly and ensure sufficient ventilation of the bathroom. It is not dangerous for the user and not dangerous for the environment.

What are the shower trap (waste) valve characteristics?

The included shower trap (waste) is a top brand one. It is a syphonic trap, with its odour sealant effect the European quality norms. It is equipped with an easy cleaning system, just remove the Acquabella stainless steel grid and you will see a handle, pull the handle and remove the piece, clean it and replace it. This piece is key in the syphonic effect, so, if there is a second syphonic shower tray installed in the bathroom, you must remove the piece from the shower tray, if not, water will not drain.

• What products can be used to fix and install shower trays or panels?

The bonding of the various elements must be done using SIKAFLEX (SIKA), SUPERFLEX (KERAKOLL) and sealing with grouting ceramic material or silicone nonacidic.

What is the thickness of replacing panels?

The Basic panels are 6 mm thick, and the Slim panels are 3mm thick. 3D panels: min. 6mm and max. 10mm.

• What are the dimensions of the skirt for the AKRON shower trays by Acquabella?

The skirts have a height of 9 cm, which corresponds to the height of the siphonic drain of the AKRON trays.

Where to order spare parts or repairing kits?

You can order spare parts like shower traps, stainless steel grid, repairing kits, instructions and installation leaflets, etc. Please address to ACQUABELLA commercial department, they will be pleased to give you a quotation and fulfil your requests.

Is any promotion material available for ACQUABELLA Akron shower trays?

Yes, to properly promote and exhibit ACQUABELLA Akron shower trays, there is a special exhibitor unit, ready to show two shower trays. Shower trays can be chosen of any texture and colour.

Use and maintenance

Akron

To enjoy your shower tray for years, please follow this simple tips:

For routine cleaning simply rinse with a mild (non-abrasive) cotton dish cloth with water. NEVER USE PADS (SCOTCH BRITE or NATURAL FIBER) no SOLVENTS, ACID, ALKALI OR ABRASIVE. After using any cleaner it is necessary to rinse abundantly with soap and water in order to remove any traces of cleaning products. Ensure sufficient ventilation of the bathroom. Avoid contact with lacquer, nail polish remover, organic solvents, alcohols, acids, Alkalis, etc. If you are going to use hair dyes, rinse the shower tray with water and soap when finished.

To remove any traces of lime that can stay in the panel, use a limescale cleaner (Viakal) lowering 1:3 with water (1 L Viakal by 3 L of water) as follows:

- Apply with a wet cloth over the entire surface.
- Leave on for 15 minutes and after that time rinse thoroughly.
- Place the grid again and rinse the shower tray with water again.

Not recommended for outdoor use.

Dolotek

To enjoy your product for many years to come, follow these simple tips:

- 1. For regular cleaning, we recommend universal, non-abrasive cleaning products.
- 2. After each use, rinse the inner surface with water and dry with a cotton cloth. Do not use synthetic or microfibre cloths as they may scratch the surface.
- 3. To remove limescale, use vinegar diluted with water.
- 4. Clean stubborn stains with warm water and mild

ATTENTION: We recommend using a green pad (Scotch Brite or similar) or an abrasive sponge only in the case of superficial scratches or persistent stains. Do not use it over the logo.

Not recommended for outdoor use.

Solid Surface

As a daily cleaning routine, soak a green or gray sponge in soapy water and scrub the surface in circular motions. For a deeper clean, use a generic degreaser, applying it evenly over the worktop and scrubbing with the sponge always in a circular manner.

For tough stains, apply a cream cleaner directly onto the stain and gently scrub in circles with the sponge to clean the affected area.

In cases of extremely difficult stains, carefully soak the sponge in acetone and apply it to the affected area with circular motions.

Not recommended for outdoor use.

Repair

Akron repair kit

Follow instructions for a correct use of our Akron repair kit:

ADEQUACY ZONE TO REPAIR:

- 1. Clean the surface of the shower tray very well. It can be applied for meths or acetone diluted in water with a lint-free cloth.
- 2. Surface must be totally clean and dry.
- Secure with bodybuilder tape or similar susceptible stain areas (tiles, screens, etc.)

APPLICATION:

1. Open the can and the bottle.

- 2. Put the coloured lacquer and catalyst on a small painter plastic bucket and mix.
- 3. Use a little roller to paint 8 or 10 cm. good quality, doing long strokes and always in the same direction, reiterating if necessary. It isimportant not release lint remains.
- Depending on the state of the area to restore, you may need to apply several hands of painting. This allow to dry between them at least 40 minutes before applying the next coat.
 Finally let dry 48 hours before removing the masking tape protection.

NOTE: a kit covers a maximum area of 140x100 cm.



Akron mini repair kit

It is possible to repair small defects cuased in an Acquabella AKRON shower tray. If for any reason the surface has been damaged due to improper installation or accidental damage you can now order a MINI restoration kit. Just specify the finish and the colour of the shower tray to be repaired. THE KIT CONSISTS OF A CONTAINER AND IT IS INTENDED FOR SMALL REPAIRS TO THE SURFACE. CAUTION: SMALLTONALITY VARIATIONS MAY DIFFER FROM THE ORIGINAL COLOUR.

PROCEDURE FOR SHOWER TRAY REPAIR:

- 1. Clean the shower tray surface in depth. You can use a combination of alcohol or acetone diluted with water. Clean using a soft lint-free cloth.
- 2. The surface must be completely clean and dry before starting.
- 3. Carefully open the container and ensure that the paint is properly mixed.
- 4. Use the brush provided to paint the surface to be repaired.
- 5. Leave to dry for a minimum of 48 hours.



Akron putty repair kit

It is possible to repair the surface of an AKRON shower tray by Acquabella if for some reason the surface of the tray has deteriorated due to improper use. In these cases, you can request a putty repair kit. The kit consists of two containers, A and B. Procedure for repairing a shower tray:

ADEQUACY ZONE TO REPAIR:

- 1. Clean the surface of the tray very well. It can be applied to this process rubbing alcohol or acetone diluted in water with a soft cloth that does not leave any kind of lint.
- 2. The surface must be completely clean and dry.
- 3. Dimension the area to be repaired with masking tape or similar.

APPLICATION:

- 4. Open the containers.
- 5. Mix the components of containers A and B on a putty knife.
- 6. Extend the putty on the surface to be repaired.
- 7. Allow to dry for 30 minutes, at approximately 20° C. Once dry remove the bodybuilder's tape.
- 8. Simulate the texture of the tray with a sandpaper. Remove dirt and clean the area.
- 9. Paint the tray with a Repair Kit. From this point follow the instructions in the Repair Kit manual.



Dolotek repair kit

This kit can be used to repair damage and scratches. We recommend that it is applied by a professional. The kit contains all the components required to carry out the repair and to guarantee professional quality and finish.

PREPARATION OF THE AREA TO BE REPAIRED:

- Remove loose debris from the damaged surface with the help of a cutter or sharp tool. Apply burning alcohol to remove any loose powder, using a cotton cloth that does not leave 1. any lint.
- 2. The surface must be completely clean and dry.
- 3. Protect the perimeter area of the damaged section with masking tape.

DIRECTIONS FOR USE:

- Protect your hands with gloves and wear a mask.
- 2. Pour canister B (Pipette) into canister A and stir with the spatula for about 30 seconds until everything is well mixed.
- 3.
- Apply the mix immediately to the damaged surface using the spatula. You must apply excess material, leaving more than enough. Leave to dry for at least 6 hours Remove the masking tape and wet the sandpaper before use. First use the red sandpaper with the withe block as a support to sand the damaged surface in small circles. Then repeat 4. the same process using the grey sandpaper.
- 5. For an improved final finish, give the entire surface a light once-over with a green scourer (Scotch Brite or similar).

* The Repair Kit has an expiration date of 3 months from the date on the package

ATTENTION: There may be slight variations in shade from the original colour. Repair Kits should be stored in a cool, dry place and out of the reach of children.



Solid Surface repair kit

This kit is used in case of impact, chipping on the surface or corner to fill the damage and sand.

- Clean the affected area thoroughly from dust and dirt before applying the filler. Mark the perimeter with masking tape before application.
- 2
- Mix filler and hardener (about 80-20%) with spatulas until fully blended. Apply to the damaged area, preferably slightly overfilling to ensure full coverage of the chip or hole. After applying the filler, wait 10–15 minutes, then sand until the surface is smooth. 3. 4.



Solid Surface repair kit



General sales conditions

These general sales conditions are applicable to all orders and/or contracts, and so, they are considered to be known and accepted by the buyer when sending the purchase order.

PRICES

Our retail prices may vary after notification of the buyer. The new prices will apply to all orders placed from the date of modification onwards. The tax rate currently in force, V.A.T. and any other tax required by law will be applied to the invoice and net prices.

VALIDITY PERIOD

This price list is valid from July 2025 and until further notice. This present price list cancels all previous price lists and it is subject to modification without any prior notification by Construplas S.L.U.

CATALOGUES, OFFERS AND ORDERS

The terms and conditions of our catalogues are provided for informational purposes only.

Orders are considered confirmed from the moment they are received; changes, modifications and cancellations are not considered detrimental. By placing an order with Construplas S.L.U., you accept all the general terms and conditions of sale related to this price list. The discounts that will be applied to sales of our products will be made according to the conditions established with each client. Offers are always, and for all purposes, subject to our subsequent acceptance of the relevant written order.

ORDER MODIFICATIONS AND / OR CANCELLATIONS

No cancellations, neither modifications on orders will be accepted once items have entered production, and in any case, after 24 hours from reception of the order. All order modifications and or cancellations must be sent to Construplas S.L.U. in writing.

RETURNS

No returns are accepted without prior authorization in writing issued by Construplas S.L.U. Merchandise return will be admited when they have been previously communicated and accepted by our Sales department. Merchandise must be returned to our premises in Vall de Uxó (Castellón) in perfect condition, on arrival Construplas S.L.U. will deduct from invoiced amount of the goods a percentage not less than 30% for reception, test, inspection, and depreciation costs. Once return has been accepted, no credit will be issued until reception, inspection, test and evaluation of the has goods been made by Construplas S.L.U.

SPECIAL - NON STANDARD ITEMS

Items with special measures, sizes or characteristics, different to those shown in this price list, will always have to be checked by our Sales Personnel. Our Sales Department is ready and please any clarification, doubt or question that arises. Returns are not accepted for special — non-standard items

TECHNICAL INFORMATION AND CHARACTERISTICS OF THE PRODUCTS

All technical information in this price list is simply illustrative. Construplas S.L.U. reserves its right to change and / or modify any characteristic or feature of any provided if does not affect to the essential features of the product.

DIMENSIONAL TOLERANCES

Due to the nature of raw materials and manufacturing process of our Akron products, these can have a ±0,5% in length and width dimensional tolerance respect to the real required dimensions.

For our Dolotek products, these may have a tolerance of $\pm 1\%$ with respect to the actual dimensions requested.

For our Solid Surface products, these may have a tolerance of +1/-2mm in length and width with respect to the actual dimensions requested.

DELIVERY TERM

All orders received are confirmed via mail or fax with an illustrative delivery term. No claim of any kind will be accepted based on delays on these delivery terms.

INSTALLATION AND ASSEMBLING

Proper assembling and installation of our products are required. These must be made by qualified personnel and following instructions leaflets supplied with our products. Invalid installation and/or assembling will result in guarantee voiding.

CONDITIONS OF PAYMENT

These items are negotiated individually with customers.

LITIGATION / CONTROVERSIES

Construplas S.L.U. will is to solve any kind controversy that shall arise with our customers on friendly basis. But in case this is not possible, in case of litigation, or controversy between the parties in relation with the interpretation and / or accomplishing of the contract and / or these "GENERAL SALES CONDITIONS", both parties submit themselves to an arbitration in equity according to the Arbitration Law December 5th 1998 of the Kingdom of Spain, waiving whatsoever other jurisdiction they many have to right to.

GUARANTEE GENERAL TERMS

Commercial Guarantee ("CG"), offered by Construplas S.L.U. only applies to products bought in member countries of the European Union ("UE"). Products sold in non EU countries are not under this CG unless written agreement with Construplas S.L.U.

This CG does not affect consumer rights under the Directive 1999/44, and the according national transposition Laws of the UE countries.

Construptas S.L.U. guarantees its products and components against any unconformity only if they have been properly installed (according to the regulations and following the instructions) and if the products have been used on a Standard basis and as they were conceived for. If the lack of conformity is notified to Construptas S.L.U. in the following 2 months from the knowledge of the unconformity, the validity period of the commercial guarantee for the en user will be 2 years from the date or purchase, proven by the purchasing invoice.

An exception to the regular terms of the CG rules for all products and items than have been exhibited in showrooms or salerooms of any kind as a distributor, retailer, developer, builder, etc. In this cases, the period of CG in one year from the date or purchase, proven by the purchasing invoice.

The bearer of this CG must prove its validity by the purchasing invoice of the product or by the purchasing deed of the house, apartment, etc. where the products are installed.

This commercial guarantee DOES NOT cover:

- Damages caused by transport (except if transported by Construplas S.L.U.), damages caused by incorrect installation or assembling, damages caused by repairs or manipulation performed by personnel non authorized by Construplas S.L.U.

Damages caused by dirt, incrustations, lime, calcination and other physical, chemical or electrochemical defects.
 Damages not objectively attributable to the manufacturer.

IMPORTANT NOTE ON GUARANTEE ON SHOWER TRAYS

Construplas S.L.U. guarantees the shower tray against any manufacturing defect and undertakes to substitute the defective shower tray by new one or the to repair it.

Before finishing ceramic tile installation, and BEFORE installing any other material on or around the Shower tray, the installer must verify the correct installation, specifically levelling and drainage. If these verifications are not performed correctly, Construplas S.L.U. will NOT accept any expenses on the shower enclosures or tiles installed on ar around the shower tray.

Construplas S.L.U. will not be responsible for the construction costs derived from the replacement of the shower tray.

The colours, information, weight and descriptions contained in this catalogue are used as a guidance. The aspect of the material can vary slightly from the one showed in the photographies. Construplas, S.L.U. keeps the right to add without previous notice and at any time or for any motive, all the modifications that should consider appropriate. Any reproduction, partial or total not authorised remains totally prohibited. The above mentioned violation will be prosecuted by the law.

CONSTRUPLAS S.L.U. Pol. Ind. Belcaire Calle C - Parcela 1201 · CP.12600 · Vall d'Uixó (Castellón) España · Tel. +34 964 66 19 19 · Fax. +34 964 69 60 84 acquabella@construplas.com

